

Wireless retrofit technology made easy





Come and join us in the wireless revolution

If you're considering retrofitting, modernizing or upgrading a house, you're probably tempted by the benefits of a smart home. But the cost and time of hard-wiring systems may make you think twice.

Fortunately, there's a simple solution. With coviva, you can transform existing electrical installations into a smart home without any construction work or cable routing.

Simply combine coviva's micromodules with a smartbox and the coviva app to create a smart home that's easy to install, monitor and control.

Micromodules: the foundation of home automation

When it comes to home retrofitting, less is more. Less cabling through the walls and less rebuilding work means more convenience for you. And it's all possible thanks to coviva micromodules.

Micromodules are the first step towards a smart home.

Once installed behind existing switches or connection boxes, they communicate wirelessly to automate multiple functions throughout the home, including lights and blinds.



Quick installation. Easy implementation

Once the micromodules are connected, they're ready to go.

In an instant, they can control dimming settings, on/off switches and raise/lower functions.*



Universal controls

Each micromodule can be linked to a button, which is fast and easy to program.



Superior wireless reach

The micromodules are designed to deliver exceptional wireless reach. Indoors, they can cross through 2 concrete slabs and still transmit up to 30 meters. Outdoors, their range extends as far as 100 meters in an open field.

^{*} Fully compatible with South African flush wall boxes.

Functions



Switch on / off



Dimming



A Raise / lower



Timing

Program



Scenarios

to manage a combination of different functions. For example, a "leave the house" scenario could be programed to simultaneously close the shutters and switch off the lights.



Group controls

to manage several applications of the same function. For example, switching off all the lights at once.

Control



Lights



Blinds or motorized curtains

And also



Ceiling fans



Garage doors



Gates



Automatic sprinkler




Air conditioning*



Expansion

Berker quicklink electronic switches

Want to automate a home with brand new switches? With our Berker quicklink electronic range, you'll benefit from cutting-edge technology and timeless design. And thanks to the KNX wireless standard, you'll have built-in flexibility.



^{*}switch on / off function available complied with the micromodule TRM694G

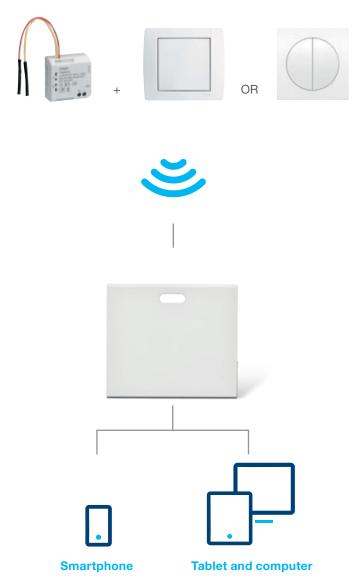


coviva

explore our complete solution for the smart home

Nowadays, houses are called smart for a reason: they increase your convenience, comfort, and time saving through automated functions that can be controlled on-the-go.

By combining micromodules with the coviva smartbox and coviva app, your house goes beyond automation to become a fully-fledged smart home.



01

Micromodules or Berker quicklink electronic switches

It thanks to these devices that functions such as lighting and blinds can be automated and controlled.

02

coviva smartbox

The coviva smartbox is responsible for centralizing the different automated functions, offering you a central hub where everything can be controlled.

03

coviva app

Using the app, you can access all data from the smartbox on any mobile device – allowing you to manage your smart home on the go.

And by creating "covigrams", you can pre-program the app to control multiple functions simultaneously.

coviva is open to new ideas

With coviva, you can connect to a whole range of devices! As well as the micromodules, coviva is a hub for managing heating systems, the Sepio security system, and other connected objects such as the Netatmo Weather Station[®].

Thanks to its modular design, new components can be added seamlessly to suit your changing needs.



Heating System

Control works for electric or hot-water radiators. With coviva, you can control heating locally and remotely, and manage the temperature by radiator or by room.



Wireless micromodules

Our micromodules transform existing electrical installations into an automated home without any construction work.



Connected objects (IoT)

Such as Netatmo Weather Station®



Take your smart home with you, wherever you go

With the coviva app, you can control your lights, blinds and other home systems anywhere, any time. Plus, you can create your own personalized scenarios and rules to perfectly suit your needs.



covigrams in harmony with your lifestyle

Want to unwind after a long day? Programme a covigram scenario to turn up the heating, dimm down the lights and close the blinds before you get home.

Morning jog? Not if it's raining!

The coviva smartbox interacts with connected objects such as the Netatmo Weather Station[®] to make your life more comfortable. For example, why not create a covigram that wakes you up for a jog by gradually turning on the lights and raising the blinds – but only if it's dry outside?

Complete data security

All data is stored on the local smartbox and can only be accessed by users. Remote access is possible through an encrypted service. Electricians and administrators require a personalised MyHager account to access any features directly.

A day in life with coviva

Experience the benefits of a smart home that's connected to your needs every moment of the day.

7.00 am

Good morning!

9.00 am

Leaving for work? Stay in control and save energy

2.00 pm

Check your home

Use the sun as your alarm clock

Wake up gently in the morning by programming your blinds to open at a specific time.

Get going gradually

Program your lights to follow you on your morning routine: from the bedroom, through the hall and into the kitchen.

Step into a warm bathroom

Configure the bathroom heating to be at just the right temperature when you enter.

Windows open, heat down


With coviva you can control your heating functions on the go – for the entire home or individual rooms. And our smart heating actuators help you make energy savings by automatically turning down the heating if they detect an open window.

Perfect protection from break-ins

You can program coviva functions to simulate movements to make it look like you are home – a very effective measure to deter buglars, according to authorities.

Early warning

If the smoke detector goes off, coviva will automatically open the blinds, turn on the lights and send a notification to your mobile.



5.00 pmReady for a cozy evening

11.00 pm It's bedtime

Just the right temperature...

Use the coviva app to set the heating to just the right temperature when you arrive.

...And the right lighting...

Adjust your blinds on the way home

... To unwind in the evening

Fancy an evening in front of the TV? Lying down with a good book? An evening with friends? Or some cooking? Whatever your mood, you can create the right atmosphere with coviva.

One click in the coviva app:

With just one touch of the coviva app, you can activate the sepio alarm system, switch off the lights, and lower the blinds. Sweet dreams!

Fancy testing coviva? Just follow these steps:

- 1. Open this link in your browser: https://www.hager.com/coviva-experience
- 2. Use your smartphone to scan the QR code below

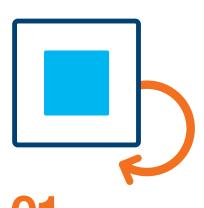


3. Control the virtual smart home from your phone

Easy to use. Simple to install.

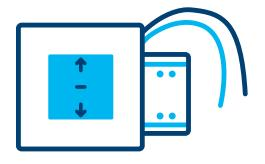
Nowadays, we all want our needs answered instantly. That's why coviva has been designed to be easy to use and fast to install.

Just follow a few simple steps to install the quicklink micromodules.



UI

Remove existing switches



02

Install wireless micromodules

Simply fit Hager's compact wireless flush-mounted micromodules to the back of your existing switches. For dimming functions and blinds, conventional switches should be replaced with push buttons. And if you'd like to change your switches, why not try our Berker quicklink electronic range?



03

Push button activation

All quicklink wireless micromodules can be configured at the touch of a button. No tools are required. Each transmitter has a configuration button (cfg) and each receiver has a configuration and a function button (cfg + fct). All functions are indicated with coloured status LEDs and are confirmed by pressing the function button.



04

Connect the coviva smartbox

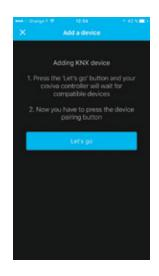
You'll find detailed information on configuring the coviva smartbox on the next page.

Smart configuration. Connect. Register. Done!

Thanks to our quicklink wireless solution, coviva can be installed without any of the routing required by a hard-wired solution. And configuring the coviva smartbox couldn't be easier.







01

Connect to the router

Connect the coviva smartbox to the Internet router with a cable or by using the coviva USB stick.

02

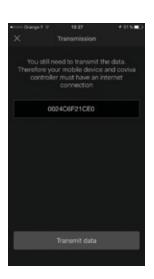
Activate the smartbox

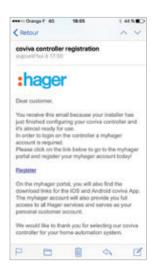
Register at africa.hager.com to create a MyHager account and activate your coviva smartbox.

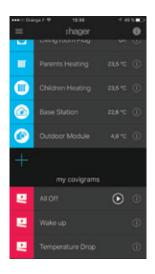
03

Link the devices

Register your wireless receivers on the coviva smartbox.







04

Transfer to the customer

Transfer the configured system to your customer with a simple touch of a button.

Your customer will then receive an e-mail notification.

Good to know

If necessary, your customers can grant you access to their smartbox any time in the future. That way, you can register new devices or expand their smart home. 05

Customer activates their account

Your customer will use a link in the email to register at MyHager and activate the box in their name.

06

Control via app

All functions will be displayed on the coviva app - and can now be controlled from any device.

Update as desired with KNX standard.

Some providers of smart home solutions use closed proprietary systems. Hager uses the internationally-recognized KNX standard, which is compatible with more than 300 brands. Which means you can guarantee your customers a high-quality system well into the future.

quicklink

The perfect retrofit solution, quicklink is our wireless alternative to Intelligent Building System technologies. There's no need to lay costly control lines. And, with no programming tools required, system launch couldn't be easier.

easy

Designed for new constructions and extensive renovations, easy offers a simple solution for configuring a KNX system quickly and intuitively. All you need is an easy configuration server, a tablet and the easy app. And if you want to expand your easy configuration in the future, just add a quicklink wireless solution.


KNX ETS

ETS is the standard software used in building automation. The bus system, its actuators and its sensors are used for a wide range of applications – to control lights and blinds, regulate the temperature in individual rooms and much more.



system (ETS)

High-end solutions for residential, commercial and administrative buildings



Technical information. FAQ.

To help you with your decision we have answered some of the most frequently asked questions about coviva.

What are the minimum requirements for coviva?

To use coviva in your home, you need a compatible smartphone or tablet (Apple iOS version 8 or later, Android version 4 or later), a stable Internet connection and a free LAN port on your Internet router.

What is coviva's wireless range?

The wireless reach is around 30 metres indoors or 100 metres outdoors for a standard home. This may vary depending on local conditions. Please make sure you place your coviva smartbox in the most central location in your home. If you find that structural features are causing problems with the wireless connections, mains-supplied quicklink repeaters can boost the signal.

How does coviva protect your data?

Your personal data is stored on the coviva smartbox. Your data is encrypted when you send commands outside of your WLAN via smartphone or if you access support services. In both cases, your permission will be requested.

Can I use coviva offline?

You can use the system on a private WLAN without an Internet connection as long as you are inside the house. During the installation of your coviva smartbox, the electrician only needs an Internet connection when registering the device.

Are the wireless signals dangerous?

No. Firstly, the devices only transmit when performing actions, e.g. turning on lights or closing blinds. Secondly, our components only transmit at approximately 10mW. By comparison, a mobile phone with poor reception typically transmits at 2W, i.e.: 200 times more.

What are covigrams?

Covigrams enable you to control multiple smart home devices simultaneously. You can use the coviva app to create new scenarios whenever you like and customize a whole series of devices to suit your needs at the touch of a screen.





coviva smartbox

Operating voltage: 5 V= Power consumption: < 3 W
Transmission frequency: 868...870/433...434 MHz

Receiver category:

Transmitter duty cycle: 0.1...10% Wireless range (open air): 300 m

Network connection --> LAN: at least Cat. 5e-shielded Network connection WLAN (optional): 802.11 b/g/n USB port (only suitable for TKH180): 5 V=/250 mA

in each case

Protection class, protection type: II, IP30/IK04 Operating temp. / storage temp.: $0...40 \,^{\circ}\text{C}$ / $-25...70 \,^{\circ}\text{C}$ Relative humidity without condensation: 93% at 40 $^{\circ}\text{C}$ Dimensions (W x H x D): 178.5 x 156 x 48.4 mm

Delivery scope:

- coviva smartbox, adapter plate for optional wall mounting, RJ45 connection cable Cat.5e, power supply unit 230 V AC/5 V DC
- for visualising and controlling quicklink installations via an app.
- for Apple and Android smartphones
- coviva smartbox can only be commissioned with a myHager account as a registered electrician
- with 3 LEDs on the rear side (operation, WLAN and online) and one status RGB LED in the upper recess

Design	Order no.	PU
coviva smartbox	TKP100A	1





USB stick for coviva

Operating voltage: 5 V= Current consumption: max. 250 mA

- USB stick can be inserted to the side or rear of the coviva smartbox, depending on the installation
- WLAN connection of the coviva smartbox is only possible with the USB stick TKH180

Design Order no. PU

WIFI USB stick for coviva smartbox TKH180



PU

PU

1

PU

1

Robust and reliable, Hager's micromodules are compatible with all devices on the market. They enable lighting and powered opening/closing systems to be controlled remotely with the addition of wireless control points, so there will be no works or damage to your interior decoration.







Linked to coviva, TRM702A they ensure remote and local control by smartphone or tablet. quicklink designates the set-up mode without any tools by using the buttons found on the products.



Lighting functions

- On/Off (switch)
- On
- Off
- On/Off (switch)
- On/Off dimming
- ON dimming '+
- OFF, dimming '-'
- Timer
- Scene setting

TRM693G

This module is particularly appropriate for any type of lighting control, including CFL and LED.

Rolling shutter functions

- Lower
- Scene setting
- Raise / lower (switch)
- Force raise
- Force lower
- Repetition

Automatic recognition of the type of command (switch or push button) Paired On/Off switch inputs benefit from this function.

Repeater function

All products powered by mains are repetears, boosting the



Micromodule 2 battery inputs

- lithium battery powered CR 2430 3 V
- LED powered
- dimensions (H \times L \times D): 41 \times 39.5 \times 11 mm

2 inputs for potential-free contacts

All types of command

Design light grey

Order no.

- etc.

- raise / lower

- scene setting

- start / stop

TRM702A



Micromodules for controlling lighting

On / Off 🔅 without neutral (2 wires)

- dimensions (H × L × D): 40 × 40 × 18 mm

 $1 \times 200 \text{ W} 230 \text{ V}$ output without neutral (incandescent, halogen BT, halogen TBT, dimmable LED) and 2 inputs for potential-free contacts

light grey

TRM690G

Order no.



On / Off dimming without neutral (2 wires) - dimensions (H \times L \times D): $40 \times 40 \times 18$ mm

1 × 200 W output without neutral (incandescent, halogen BT, halogen TBT, dimmable LED) and 2 inputs for potential-free contacts

Design

Order no. light grey TRM691E



On / Off 🔅 with neutral (3 wires)

- dimensions (H × L × D): 40 × 40 × 20 mm

1 × 3 A 230 V output with neutral with zero crossing switch, 2 inputs for potential-free contacts. Suitable for all kinds of



Design Order no PU light grey TRM693G



Wireless solutions for lighting and powered opening/closing systems



rolling shutters 4 wires (↑, ↓, Ph, N) - dimensions (H × L × D): 40 × 40 × 18 mm

 $1 \times 3 \, \text{A} \, 230 \, \text{V}$ output for 1 230 V motor 2 inputs for potential-free contacts TRM692G inputs are pre-configured ↑ / ↓ for switches to be linked

Order no. PU light grey TRM692G



Micromodule multifunction

for controlling:

- garage doors, gates
- automatic pulse control
- door release
- SELV output
- dimensions (H \times L \times D): 40 \times 40 \times 20 mm

 1×4 A potential-free output 2 inputs for potential-free contacts

Design	Order no.	PU
light grey	TRM694G	1



Wireless transmitters enable control points to be easily added increased without any wiring or creating any mess. The TU444 remote control enables a Tebis and/or wireless/mixed system to be controlled.





quicklink designates the configuration mode without any tools by using the buttons on the products.

Characteristics:

unidirectional transmitters in use and bidirectional in configuration

- frequency: 868.3 MHz wireless KNX
- low battery indication
- average battery lifetime: 5 years
- range: 100 m minimum in open field and through 2 concrete slabs

Take care with unused inputs; do not cut the wires and do not remove the insulation sleeves.

* according to the installation/assembly conditions



Micromodule for remote controlled switches and timers

Enables a wireless control point to be added to an existing remote controlled or timer switch circuit. - dimensions (H \times L \times D): 40 \times 40 \times 18 mm

Generates a pulse contact lasting 200 minutes Connects behind a push-button in the existing circuit.

 Design
 Order no.
 PU

 white
 TRM600
 1



0000000

Remote controls wireless KNX

1equipped with CR 2430

- 3 V battery

white

Design	Order no.	PU
2 buttons	TU402	1
4 buttons	TU444	1
6 buttons	TU406	1
6 buttons - 18 channels	TU418	1



Wireless magnetic opening contact sensor

- 2 × LR03 batteries supplied

Design	Order no.	PU
white	TRC301B	1

Wireless magnetic opening contact sensor

To be connected with TRC301B NC contact (magnetic)

Design	Order no.	PU
surface-mounted terminal block - white	D8924	1
universally protected - 1 m cable - white	D8931	1
Wireless light sensor with suction For controlling shutters (sun protection, light-sensitive switch function) - suction cell	- fibre-optic - 1.5 m cable	
Design	Order no.	PU

TRC321B




KNX wireless wall-transmitter 1 or 2 gang flat quicklink For wireless remote control of all assigned KNX wireless receivers.

Operating voltage	3 V=
Battery service life	≈ 5 years
Wireless transmission frequency	868.3 MHz
Wireless protocol Transmitter duty	KNX Wireless
cycle Receiver category	1 %
Number channels Number	2 - 4
quicklink links Wireless transmission	20
power Wireless transmission range	10 mW
(free field)	max. 100 m
Wireless transmission range	
Operating temperature Assembling	-5 +45 °C
height	14 mm

KNX Functions available

- reset functions
- Functions : Swithching , Dimming , Blinds, 2 scenes, Time switching, NO contact push button
- Integration in KNX wireless/TP gateway,
- surface mounted
- ETS additional functions
- With led configuration
- with push button configuration
- tooless configuration
- delivered with battery 3V type CR 2430



KNX wireless wall transmitter 1 gang flat solar quicklink

Berker S.1/B.3/B.7

Design	Order no.	PU
white glossy	8565 51 82	1
polar white glossy	8565 51 89	1
polar white matt	8565 51 88	1
anthracite matt	8565 51 85	1
aluminium, matt, lacquered	8565 51 83	1
Berker R.1/R.3		



Design	Order no.	PU
polar white glossy	8565 51 39	1
Black glossy	8565 51 31	1



KNX wireless wall transmitter 2 gang solar quicklink

Berker S.1/B.3/B.7

Design	Order no.	PU
white glossy	8565 61 82	1
polar white glossy	8565 61 89	1
polar white matt	8565 61 88	1
anthracite matt	8565 61 85	1
aluminium, matt, lacquered	8565 61 83	1



Berker R.1/R.3

Design	Order no.	PU
polar white glossy	8565 61 39	1
Black glossy	8565 61 31	1



Wireless wall sensor

Can be affixed in an area 'sans secteur' and controlled by a 230 V wireless receptor with resistive 10 A dry contact.

Characteristics:

- available in battery or solar version
- detection angle: 220°
- IP55 / IK04
- unidirectional transmitters in use and bidirectional in configuration
- frequency: 868.3 MHz wireless KNX
- range: 100 m in open field
- equipped with 3 × 1.5 V batteries

Wireless KNX receivers act as power interfaces for controlling electronic receivers.

Characteristics:

- bi-directional receivers
- frequency: 868.3 MHz wireless KNX

Lighting functions:

- ON/OFF (switch)
- ON
- OFF
- ON/OFF (switch)
- timer
- forced mode ON
- forced mode OFF

Rolling shutter functions:

- raise
- lower
- scene setting
- raise / lower (switch)
- force raise
- force lower



Wireless wallmounted KNX infra-red movement sensors

battery transmitter pack + 1 10 A contact receiver

Design	Order no.	PU
white	TRE700	1
battery transmitter		
Design	Order no.	PU
white	TRE500	1
anthracite	TRE501	1

solar transmitter

Design	Order no.	PU
white	TRE510	1
anthracite	TRE511	1



Wireless KNX IP55 switches

Possibility of connecting disconnected potential-free contacts

Design	Order no.	PU
1 button 1 input	TRE301	1
2 buttons 2 inputs	TRE302	1



ON/OFF receiver, to be flush-mounted, wireless KNX

- 1 ON/OFF output 16 A / 230 V AC1

Design	Order no.	PU
light grey	TRB201	1





LED projector with movement sensor

60 W LED lamp (300 W halogen equivalent) \leq 5700 K - 220 / 360° detection angle - 3400 lumen

- energy class A

Design	Order no.	PU
white	TRE600	1



ON/OFF wireless KNX projected IP55 receivers

Dimensions $150 \times 85 \times 35 \text{ mm}$

Design	Order no.	PU
1 × 10 A / 230 V AC1 output (potential-free)	TRE201	1
2 × 10 A / 230 V AC1 outputs (potential-free)	TRE202	1

IP55 wireless projected KNX rolling shutter/blind receiver

 $\begin{array}{ll} \mbox{Dimensions 150} \times 85 \times 35 \mbox{ mm} & 4 \mbox{ wires (\uparrow, \downarrow, Ph, N)} \\ \mbox{- 1 output voltage / blind raising / lowering} & 10 \mbox{ A / 230 V AC1} \end{array}$

Design	Order no.	PU
white	TRE221	1

1 input + 1 output IP55 projected wireless KNX receiver

- 1 input 1 potential-free contact - 1 x 10 A / 230 V AC1 output (potential-free)

Design	Order no.	PU
white	TRE400	1



1000W

1000W

1000W

max.2

KNX wireless System Platform

Hager KNX wireless is a very versatile system. This is because its electronic platform masters both conventional applications and wireless solutions, in a very simple way. As it is a bidirectional wireless system, even existing KNX systemscan be extended simply. Also, it is just as easy to install and assign functions and components via quicklink.

Common features 230 V, 50/60 Hz, +10/-15 % Low power consumption: <0.1~W~or<0.3~W

New PEIS AM/PM interface: better isolation and guiding SW and HW coding PM/AM recognition

Claws (isolated) with larger opening Anti-theft-solution for all AMs (not for Berker R.x)

Screw terminals with harder screws

Uniform, high-value metal ring Mostly slim models (22 mm)

KNX wireless Dimmer

Replace the switch, insert the dimmer: Never before has it been this easy to combine increased lighting comfort with low energy consumption. As the first dimmer of its kind, the KNX wireless universal touch dimmer can control almost all dimmable light sources, from LED and energy-saving lamps through incandescent lamps through to halogen lighting, both reliably and without flickering.



Relay insert

230 V retrofit LED lamps 440W - parallel compensated Dimmable energy saving lamps 440W - in Duo circuit - with electronical ballast (EB) Fluorescent lamps:

- uncompensated 1100 VA

Design Order no. PU 8512 12 00 light grey



Switch insert 1 gang

230 V incandescent lamps and halogen lamps 25..400W Dimmable conventional trans formers 25..400VA Dimmable 230 V retrofit LED lamps 5..70W Electronic transformers and dual 25..400W mode transformers Dimmable energy saving lamps 13..80W

Design Order no. PU light grey 8512 11 00



Switch insert 2 gang

230 V incandescent lamps and halogen lamps 35..300W 35..300VA Dimmable conventional trans formers Dimmable 230 V retrofit LED lamps 12..54W Electronic transformers and dualmode transformers 35..300W Dimmable energysaving lamps 15..54W

PU Desian Order no. light grey 8512 22 00 1



Touch dimmer (R, L)

230 V incandescent lamps and halogen lamps 25..400W Number of universal capacity enhancers 35..300VA Dimmable conventional trans formers

PU Design Order no. light grey 8542 11 00



Universal touch dimmer 1 gang

230 V incandescent lamps and halogen lamps 25..400W Dimmable conventional trans formers 25..400VA Dimmable 230 V retrofit LED lamps 5..70W Electronic transformers and dual 25..400W mode transformers 13..80W Dimmable energy saving lamps

PU Design Order no. light grey 8542 12 00



Universal touch dimmer 2 gang

230 V incandescent lamps and halogen lamps 35..300W Dimmable conventional trans formers 35..300VA Dimmable 230 V retrofit LED lamps 12..40W Electronic transformers and 35..300W dualmode transformers 15..54W Dimmable energysaving lamps

Order no. PU Design light grey 8542 12 00 1



Characteristics:

Wireless transmission/reception frequency Wireless protocol: KNX protocol Wireless transmission range (free field) 1 00 m Wireless transmission range (building) 30 m Operating temperature -5 ... +45 Celcius degree.

Quicklink functions: switching, dimming, blind, 2 scenes, time switching, NO contact pushbutton, memory



Wireless button 1 gang quicklink

Berker S.1/B.3/B.7

Design	Order no.	PU
white glossy	8514 51 82	1
polar white glossy	8514 51 89	1
polar white matt	8514 51 88	1
anthracite matt	8514 51 85	1
aluminium, matt, lacquered	8514 51 83	1



Berker R.1/R.3	Suitable for	Order no.	Page
	Relay insert	8512 12 00	27
	Switch insert 1gang	8512 11 00	27
	Touch dimmer (R, L)	8542 11 00	27
	Universal touch dimmer 1gang	8512 12 00	27
	Mains insert for KNX radio application module	8502 01 00	-
Design	Order no.		PU
polar white glossy	8514 51 39		1
Black glossy	8514 51 31		1



Wireless button 2 gang quicklink

Berker S.1/B.3/B.7

Design	Order no.	PU
white glossy	8514 61 82	1
polar white glossy	8514 61 89	1
polar white matt	8514 61 88	1
anthracite matt	8514 61 85	1
aluminium, matt, lacquered	8514 61 83	1



Berker R.1/R.3	Suitable for	Order no.	Page
	Switch insert 2gang	8512 22 00	27
	Universal touch dimmer 2gang	8542 21 00	27
	Mains insert for KNX radio application module	8502 01 00	-
Design	Order no.		PU
polar white glossy	8514 61 39		1
Black glossy	8514 61 31		1



Wireless button 4 gang quicklink

Berker S.1/B.3/B.7

Design	Order no.	PU
white glossy	8564 81 82	1
polar white glossy	8564 81 89	1
polar white matt	8564 81 88	1
anthracite matt	8564 81 85	1
aluminium, matt, lacquered	8564 81 83	1



Berker R.1/R.3

Design	Order no.	PU
polar white glossy	8514 61 39	1
Black glossy	8514 61 31	1

Suitable for	Order no.	Page
Switch insert		27
Dimmer insert		27
Mains insert for KNX radio application module	8502 01 00	-





KNX wireless timer quicklink

Berker S.1/B.3/B.7

Design	Order no.	PU
white glossy	8574 52 82	1
polar white glossy	8574 52 89	1
polar white matt	8574 52 88	1
anthracite matt	8574 52 85	1
aluminium, matt, lacquered	8574 52 83	1



Berker R.1/R.3 Suitable for Order no. Page Relay insert 8574 12 00 27 Mains insert for KNX radio application module 8502 01 00

Design	Order no.	PU
polar white glossy	8574 52 39	1
Black glossy	8574 52 31	1



KNX wireless motion detector comfort 1.1m Quicklink

Berker S.1/B.3/B.7

Design	Order no.	PU
white glossy	8534 51 82	1
polar white glossy	8534 51 89	1
polar white matt	8534 51 88	1
anthracite matt	8534 51 85	1
aluminium, matt, lacquered	8534 51 83	1



Berker R.1/R.3 Suitable for Order no. Page Relay insert 8574 12 00 27 Mains insert for KNX radio application module 8502 01 00 Order no. PU Design

Besign	order no.	10
polar white glossy	8534 51 39	1
Black glossy	8534 51 31	1



KNX wireless motion detector comfort 2.2m Quicklink

Berker S.1/B.3/B.7

Design	Order no.	PU
white glossy	8534 61 82	1
polar white glossy	8534 61 89	1
polar white matt	8534 61 88	1
anthracite matt	8534 61 85	1
aluminium, matt, lacquered	8534 61 83	1




Berker R.1/R.3	Suitable for	Order no.	Page
	Relay insert	8574 12 00	27
	Mains insert for KNX radio application module	8502 01 00	-
Design	Order no.		PU
polar white glossy	8534 61 39		1
Black glossy	8534 61 31		1





Blind insert Comfort

Design	Order no.	PU
light grey	8522 11 00	1



Blind insert comfort

Berker S.1/B.3/B.7

Berker S.1/B.3/B.7



Design	Order no.	PU
white glossy	8524 51 82	1
polar white glossy	8524 51 89	1
polar white matt	8524 51 88	1
anthracite matt	8524 51 85	1
aluminium, matt, lacquered	8524 51 83	1

Design	Order no.	PU
polar white glossy	8574 52 39	1
Black glossy	8574 52 31	1

Suitable for	Order no.	Page
Blind insert comfort	8522 11 00	31
Mains insert for KNX radio application module	8502 01 00	-
Optional	Order no.	Page
KNX radio brightness sensor	TR321A	-

Micromodules or Berker quicklink electronic switches Simple configuration in 3 steps







Once the switch is connected to the emitter, start the configuration by pressing of button and then the button on the switch.





02 Select the function on the output (1 function = 1 color pattern). Validate by a long press > 2s until the LED blinks. **03** Exit configuration mode by a short press on **e**fg button on the emitter.

The same installation process can be equally used for Berker quicklink electronic switches.

1 color pattern = 1 function

LED colour	On/Off R	eceivers	Dimmers		Shutters/	/Blinds	
	Function		Function		Function	nction	
	on Off	On/Off (Toggle Switch)	-64	On/Off Dimming +/-		Up/Stop (TRM692G only)	
	on	ON	+	ON (Dimming +)		Up, Stop	
	off	OFF	_	OFF (Dimming -)	▼	Down, Stop	
	<i>uu</i> 1	Scenario 1	<i>uu</i> 1	Scenario 1	<i>uu</i> 1	Scenario 1	
	<u>uu</u> 2	Scenario 2	<u>uu</u> 2	Scenario 2	<u>uu</u> 2	Scenario 2	
	\boxtimes	Timer	\boxtimes	Timer	-	Down, Stop	
	-/-	On/Off (Switch)	-/-	On/Off (Switch)	\$ -/-	Shutter Control (Switch)	
	on 车	Priority ON *			<u> </u>	Priority UP	
	off •	Priority OFF *			▼₀	Priority DOWN	
	×	Clear	×	Clear	×	Clear	

^{*}functions only available on TRMxxx



The sepio wireless intrusion alarm is designed for retrofitting of residential buildings and small business premises. More than just a basic alarm, sepio range offers you a

user-friendly and interactive system that can be managed through the coviva app. You can monitor what is happening at home on-demand.

Control panel



Wireless alarm control panel LS, 4 groups

 RXU05X power pack (4.5V /14 Ah)
 RXU01X 200-240 V AC Power supply

Battery life 5 years in normal conditions of use

Average current consumed 235μΑ Operating temperature -10°C to 55°C Degree of mechanical IP30 / IK06 protection

Siren acoustic power 100 (±2) dB(A) at 1m **Dimensions** 232 x 232 x 67.7mm Weight 1200g

Central siren with integrated command keypad allowing to parameter and use sepio alarm system.

- control panels manage: intrusion protection, protection of individuals, fire alarm and household protection
- adapted for residential and small tertiary premises
- can control up to 4 separate protection groups
- speech synthesis (6 languages)
- 4 customizable command keys and 12 programming keys
- status change signal light
- vocal personalisation of the detectors (max. 40)
- log of the last 500 dates and time-stamped events
- 4-step progressive deterrence, with outdoor detector and outdoor siren emitting strobe flashes
- control can be operated from: remote, keypad with or without badge reader and with or without display, with or without voice synthesis, smartphone

Design	Order no.	PU
white	RLC304F	1



Wireless alarm pack, 4 groups

- 1 wireless alarm control panel 4 groups RLC304F
- 2 remote controls, 4 functions info feedback RLF444X
- 2 volumetric motion detectors S161-22F

Design	Order no.	PU
pack	RLP304F	1

Commands



4 inputs wireless remote control

- 4 programmable keys wireless / hybrid alarm
- 4 programmable keys alarm / quicklink
- supply: 2 x batteries 3 V type CR2430 (included)

Design	Order no.	PU
blue	TU444	1



Alarm pendant

2 programmable commands

- slider ("alert" command)
- button ("alert" or "comfort" command, 10 years autonomy (1 call per day) and delivered with cord and

Design	Order no.	PU
white	RI F001X	1

1 RLF001X

PU





Command keypad

Power supply 4.5V / 2.7Ah battery pack Battery life 3 years in normal

conditions of use

IP30

90µA Average current consumed Operating temperature -10°C to 55°C

Degree of mechanical protection

Design

white

Dimensions 194 x 95 x 19mm 270g (with power pack) Weight

The command and information keypad can be used to operate an intrusion protection system from inside the Each command is confirmed with an audible signal and a visual signal (LED) issued by the keypad. The keypad also indicates the system status and any faults or open doors or windows.

- 4 personnalisable keys
- code-based access to keypad commands
- alarm command functions
- 3-colour LED to support use and programming



Screen vocal keypad with tag

Power supply 4.5V / 2.7Ah battery pack

> 5 years in normal conditions of use

Average current consumed 45μΑ -10°C to 55°C Operating temperature Degree of mechanical IP30

protection

Battery life

Dimensions 194 x 95 x 19mm Weight 220g (with power pack)

The vocal keypad with tag reader and screen can be used to operate an intrusion protection system from inside the home.

- access codes

Order no

RLF620X

- tag reader (identification of up to 32 tags)
- 4 keys (2 pre-programmed, and 2 menu keys whose functions depend on what is displayed on the screen)
- touch screen zone for display navigation
- speech synthesis and OLED screen



Design Order no. PU white RLF660X

4-function remote control with information feedback

lithium battery 3V / 270mA/h Power supply

CR2430

Battery life 5 years in normal conditions of use

Average current consumed 45μΑ

Operating temperature Degree of mechanical

-10°C to 55°C IP30

protection **Dimensions** 194 x 95 x 19mm

Weight 220g - touch screen zone for display navigation - speech synthesis and OLED screen

- tag reader (identification of up to 32 tags)

- 4 keys (2 pre-programmed, and 2 menu keys whose

functions depend on what is displayed on the screen)

Order no. PU RLF444X 1

- access codes



Tag for access management

Design

white

- to be used with keypad RLF660X

Design	Order no.	PU
orange	RLF101X	1
orange	RLF110X	10



Intrusion detection



Volumetric motion detector

Power supply lithium battery pack 3V / 2.4Ah - for indoor application

Detection angle 90°

Detection range 12m

Operating temperature -10°C to +55°C

Degree of mechanical protection IP31

Dimensions $58 \times 102 \times 57 \text{mm}$ Weight 115 g

 Design
 Order no.
 PU

 white
 \$161-22F
 1



Corridor detector

Power supply lithium battery pack 3V / 2.4Ah - for indoor application

Detection angle 12°
Detection range 22m

Operating temperature -10°C to +55°C
Degree of mechanical IP31

protection

Dimensions 58 x 102 x 57mm Weight 115g

 Design
 Order no.
 PU

 white
 \$162-22X
 1



Curtain detector

Power supply lithium battery pack 3V / 2.4Ah - for indoor application

Detection angle 8°

Detection range 12m

Operating temperature -10°C to +55°C

Degree of mechanical IP31

protection

Dimensions $58 \times 102 \times 57 \text{mm}$ Weight 115 g

 Design
 Order no.
 PU

 white
 \$163-22X
 1



Expert pet tolerant motion detector

Power supply lithium battery pack 3V / 2.4Ah - for indoor application

Detection angle 85°

Detection range 12m

Operating temperature -10°C to +40°C

Degree of mechanical protection

Dimensions 58 x 102 x 57mm

Weight 115g

 Design
 Order no.
 PU

 white
 \$165-22X
 1





Pet-tolerant IR detector-camera with sending pictures

lithium battery 4.5V / 3Ah Power supply Detection angle 90° 12m Detection range 0°C to +55°C Operating temperature Degree of mechanical IP31 protection

Dimensions 125 x 85 x 67mm

Weight 205g Fitted with a specific lens and able to record image sequences using its built-in camera, the PIR motion detector with image transmission detects intrusion in rooms at risk in the home and is able to distinguish between the presence of a human being and that of a pet (cat, dog).

Following infrared detection, the motion detector triggers the alerts and deterrents and records a sequence of images. These can then be:

• Stored on the microSD card (supplied)

- detects intrusion before break-in

masking of the front face 24/24

detection area

- for indoor / outdoor use

- anti-masking protection: detects any fraudulent

- dual technology: infrared and hyperfrequency

6 ready-to-use area mask sets supplied to adapt

• Remotely transmitted via a dialler/transmission module GSM/GPRS(MMS)

Design	Order no.	PU
white	RLA176X	1



Outdoor anti-masking detector

Power supply lithium battery 3.6V / 4Ah Detection angle 180°

Detection range 5 setting levels from 2.5 to 12m

-20°C to +60°C

Operating temperature

Degree of mechanical

protection

Dimensions 71 x 186 x 106mm

Weight 540g

PU Design Order no. white RLA144X

IP55



Outdoor motion detector 2 x 12m

Power supply lithium battery 3.6V / 4Ah

Detection range 12m

Operating temperature -20°C to +50°C

Degree of mechanical IP55

protection

56 x 128 x 235mm **Dimensions**

Weight 596g

Design Order no. PU white S145-22X 1



Wireless dual technology motion detector

lithium battery 2 x (3.6V / 2Ah) Power supply Detection angle 90°

Detection range 12m

-10°C to +55°C Operating temperature Degree of mechanical IP31

protection

125 x 75 x 65mm **Dimensions**

Weight 208g

PU Design Order no. white S121-22X





Wireless door and window detector

Power supply lithium battery 3V / 1Ah - for indoor use

108 x 26 x 30mm

Operating temperature -10°C to +55°C Degree of mechanical IP31

protection

Weight

The contact detector is used to protect openings such as doors & windows. It is fitted with a built-in magnetic contact (reed switch).

Dimensions

Design	Order no.	PU
white	S261-22F	1
brown	S262-22F	1



Multicontact detector

lithium battery 3.6V / 1Ah Power supply - for indoor use

-10°C to +55°C Operating temperature

Degree of mechanical **IP31**

protection

Dimensions 138 x 26 x 30mm

Weight 70g

Design	Order no.	PU
white	\$271-22F	1
brown	S272-22F	1



External universal transmitter

lithium battery 2 x (3.6V / 2Ah) Power supply - for outdoor use

-25°C to +70°C Operating temperature

Degree of mechanical IP55

protection

Dimensions 130 x 80 x 35mm

Weight 200g

Design Order no. PU white S230-22X

Household protection



Detector for roller blinds

lithium battery 3.6V / 1Ah Power supply - for indoor application

Operating temperature -10°C to +55°C

Degree of mechanical protection

Dimensions 138 x 26 x 30mm

Weight 70g

Design	Order no.	PU
white	S231-22X	1
brown	S236-22X	1

IP31



Glassbreak detector

lithium battery 2 x (3.6V / 2Ah) Power supply - for indoor application

-10°C to +55°C Operating temperature

Degree of mechanical IP31 protection

Dimensions 138 x 40 x 30mm Weight 90g

PU Design Order no. S280-22X white





Freezer breakdown detector

Power supply lithium battery 2 x (3.6V / 2Ah)

Design	Order no.	PU
white	S232-22X	1



Loss of mains supply detector

Power supply lithium battery 2 x (3.6V / 2Ah)

 Design
 Order no.
 PU

 white
 \$233-22X
 1



Frost detector

Power supply lithium battery 2 x (3.6V / 2Ah)

Design	Order no.	PU
white	S234-22X	1



Flood detector

Power supply lithium battery 2 x (3.6V / 2Ah)

 Design
 Order no.
 PU

 white
 \$235-22X
 1

Technical probes

Design	Order no.	PU
freezer breakdown	SONPC	1
mains power failure	SONCS	1
freezing	SONHG	1
flooding	SONIN	1

Fire protection



Smoke detector

Weight

Power supply sealed lithium battery 2x3V - for indoor application

Battery life 10 years

Detection signal 85dB at 3m

Operating temperature -10°C to +65°C

Degree of mechanical protection


Dimensions Ø116 x 49mm

 Design
 Order no.
 PU

 white
 \$155-22X
 1

255g





Heat detector

Power supply sealed lithium battery 2x3V - for indoor application

85dB at 3m Detection signal Operating temperature -10°C to +65°C

Degree of mechanical protection

Dimensions Ø116 x 49mm Weight 255g

Design Order no. PU white S157-22X

10 years

Receivers



External receiver

-20°C to +70°C Operating temperature - for indoor or outdoor application

IP55

Degree of mechanical

Dimensions 150 x 85 x 35mm Weight 224g

Possible applications: on/off, time lag, presence simulation (when associated to keypad), remote control, impulse mode, system status reporting, activation in case of intrusion.

Design	Order no.	PU
230V	S781-22X	1
12 - 24V	S791-22X	1



Alarm interface

Power supply 30V DC via KNX bus - for indoor application

Operating temperature 0°C to +45°C

Degree of mechanical IP30

protection

Dimensions 203 x 77 x 26.5mm

Weight

The TRC120 interface is used to enable Hager intrusion alarm system to communicate with the KNX world. On the alarm side, the interface communicates with the alarm central unit by wireless and by TP bus on the KNX side.

Order no. PU Design **TRC120** white 1



Wireless command receiver

battery MPU01X - for indoor or outdoor (in sheltered location) application Power supply

-25°C to +70°C Operating temperature IP54 Degree of mechanical

protection

245 x 215 x 120mm **Dimensions** Weight 880g

The receiver makes it possible to:

- interface a hardwired alarm product or any other low voltage automatic pulsed control device with the alarm
- generator, lighting, etc.) and other electrical devices (low voltage or power)

• operate additional deterrence devices (smoke

Design Order no. PU RLE700X 1 white



Transmitters



Weight

Power supply

PSTN + GSM/GPRS stand-alone transmitter

Power supply	battery
Battery life	5 years in normal conditions of use
Average current consumed	235μΑ
Operating temperature	-10°C to +55°C
Degree of mechanical protection	IP30
Dimensions	216 x 237 x 67mm

The RLD464F dialler operates with the Hager Twinband® alarm system.

It is suitable for specific configurations when a plug-in module cannot be directly added to the control panel. The RLD464F/T dialler is recommended for complete extended and redundant transmission in voice mode

extended and redundant transmission in voice mode (analogical) via PSTN with GSM back-up.

Power supply:

- (4.5 V, 14 Ah) RXU05X power pack low voltage threshold standard Type C - low threshold 3.65 V
- or (4.5 V, 14 Ah) RXU05X power pack backed up by (3.7 V 1.3 Ah) RXU03X Li-lon buffer battery
- or (200-240 VAC 50-60 Hz / 4.5 V DC 2.2 Å) RXU01X internal mains power module backed up by (3.7 V/1.3 V) RXU03X Li-lon buffer battery Low voltage threshold Type A 3.6V recharge time 20 hours to 80% Duration with back-up: 36 h.

Design	Order no.	PU
white	RLD464F	1

battery

1070g



PSTN + GSM / GPRS plug-in module

Battery life	5 years in normal conditions of use
Average current consumed	235μΑ
Operating temperature	-10°C to +55°C
Degree of mechanical protection	IP30
Dimensions	165 x 63 x 35mm
Weight	114g

The RLD454F plug-in module operates with the Hager Twinband® alarm system.

It can be fitted to the control panel as an optional device. The RLD454F module is recommended for complete extended and redundant transmission in voice mode (analogical) via PSTN with GSM back-up.

Power supply:

- (4.5 V, 14 Ah) RXU05X power pack low voltage threshold standard Type C - low threshold 3.65 V
- or (4.5 V, 14 Ah) RXU05X power pack backed up by (3.7 V 1.3 Ah) RXU03X Li-lon buffer battery
- or (200-240 VAC 50-60 Hz / 4.5 VDC 2.2 A) RXU01X internal mains power module backed up by (3.7 V / 1.3 V) RXU03X Li-lon buffer battery Low voltage threshold Type A 3.6 V recharge time 20 hours to 80% Duration with back-up: 36 h.

Design	Order no.	PU
white	RLD454F	1



Sirens



Indoor siren with vocal notification

Power supply lithium battery 2 x (3.6V / 13Ah)

Battery life 5 years in normal

conditions of use

Acoustic level 93 (\pm 2) dB Operating temperature -10°C to +55°C

Degree of mechanical IP31

protection

Dimensions 178 x 191 x 61mm Weight 900g

The indoor siren provides audible information and ensures intruder deterrence when an alarm is triggered.

It sounds loudly in the event of intrusion, fire, audible warnings or household faults and issues vocal notifications about the system status.

It can be used as a door chime.

Design	Order no.	PU
white	RLD414X	1



Outdoor siren with orange flash

Power supply battery 6V / 14 Ah RXU06X - for outdoor application

Battery life 5 years in normal conditions of use

Acoustic level 103 (± 2) dB

Operating temperature -25°C to +70°C

Degree of mechanical protection IP54

Dimensions 235 x 256 x 90mm Weight 2500g

In addition to the protection provided by the control panel with built-in siren and keypad, the outdoor siren deters intruders.

In the event of intrusion, the siren is immediately triggered and sounds loudly for 90 seconds.

If a fire is detected, the siren is triggered in fire sounding mode for 5 min.

If somebody attempts to pull the siren off the wall, it sounds and then triggers all the alerts and deterrents via the control panel.

Thanks to its built-in transmitter, the siren notifies the control panel of battery faults, the radio link status and the tamper pin status.

 Design
 Order no.
 PU

 white
 RLD405F
 1





Outdoor vocal siren with orange flash

Power supply battery 6V / 14 Ah RXU06X

Battery life 5 years in normal conditions of use

Acoustic level 103 (± 2) dB -25°C to +70°C Operating temperature

Degree of mechanical IP54 protection

235 x 256 x 90mm **Dimensions** Weight 2500g

In addition to the protection provided by the control panel with built-in siren and keypad, the outdoor siren deters intruders.

In the event of intrusion, the siren is immediately triggered and sounds loudly for 90 seconds.

If a fire is detected, the siren is triggered in loud sounding mode for 15 s alternated with "fire alarm" message.

If somebody attempts to pull the siren off the wall, it sounds and then triggers all the alerts and deterrents via the control panel.

Thanks to its built-in transmitter, the siren notifies the control panel of battery faults, the radio link status and the tamper pin status.

The speech synthesis system helps with alarm system

- for outdoor application
- speech synthesis in 6 languages

Design	Order no.	PU
white	RLD415F	1

Accessories



Replacement belt clip

Design	Order no.	PU
transparent	RXA02X	1

Memory card multilingual

Desian

- for RLC304F
- 6 languages

Order no.

- configuration, parameters and voice messages backup
- allows control panel change without reprogramming
- transfer of voice messages to a separated transmitter
- groups and transmission module backup

memory card	RLH001X	1



Multi socket RJ11 / RJ45-RJ45

Design	Order no.	PU
white	856-99X	1

PU





ADSL master filter

	Design ADSL master filter	Order no. 900-99X	PU 1
	GSM antenna	- adhesive - external antenna for RLD464F or RLD454F	
	Design black	Order no. RXA03X	PU 1
Transcend Micro	MicroSD memory card	- for RLA176X	
Adapter	Design microSD	Order no. RXE00X	PU 1
Same Same	Smoke detector tester Design spray can	Order no. TESTFUM	PU 1
Common March Common Com	Glass break detector test unit	- supply unit included	
Management Communication Commu	Design	Order no.	PU
**************************************	white	TV260	1
CE 00 = 1 1 5	Mains power supply module	 mains power supply: 200-240V AC - 50/60 DC 2.2A for RLC304F and RLD464F compatible with RXU03X 	Hz / 4.5V
A	Design	Order no.	PU
	power supply module	RXU01X	1





1 wired input / 2 relay outputs module

- for control panel RLC304F Allows to connect the following components to the
- control panel:
 auto-powered wired siren
- alarm system (flash, voice module,...)
- recording system (recording controller, video recorder)

Design	Order no.	PU
white	RLH002X	1



Connecting socket with relay (230V)

- for smoke detector S155-22X
- for heat detector S157-22X
- 1NO/1NC contact 230V (AC or DC)

Design	Order no.	PU
white	RXA05X	1

Batteries

Battery packs

Design	Order no.	PU
battery pack, 4.5V / 2.7Ah for RLF620X and RLF660X	RXU04X	1
secondary battery Li-Ion, 3.7V / Ah	RXU03X	1
battery pack, 4.5V / 15Ah for RLC304F and RLD464F	RXU05X	1
battery pack, 6V / 15Ah for RLD450F and RLD415F	RXU06X	1

Lithium batteries

Design	Order no.	PU
lithium battery, 3.6V / 4Ah for RLA144X and S145-22X	BATLi05	1
lithium battery, 3V type 2430 for RLF444X	BATLi08	1
lithium battery, 7.2V / 13Ah for RLD414X and RLE700X	BATLi22	1
lithium battery, 3.6V / 3Ah for RLA176X	BATLi30	1







Hager Electro S.A.S. 132, boulevard d'Europe B.P.3 67215 Obernai cedex France

Phone: +33 (0)3 88 49 50 50 **africa.hager.com**