Hager Inspire wiring accessories

# Design for a better

## :hager

## Milestones of Hager wiring accessories





### 1919

Berker Brothers began to manufacture the first batch of rotary switches in Schalksmühle. Every detail was as simple, elegant, and functional as all Berker's other subsequent models. 1948

Traditionally, water-proof switches are made of cast resin or ceramics. Therefore, Berker's molded plastics rotary switch is a real innovation. The threads of the rotary switch are pressed into the top of the gland cover and grease cavity seals are installed on the axle. This type of switches features optimal waterproof performance. Its basic design features remained unchanged for decades of years.



## 1966

Although it seems quite natural today, dating back to 1966, the launch of a switch equipped with a dismountable switch cover that can be backfilled after the completion of the painting engineering indicated a significant innovation and great progress in terms of convenience. Moreover, since the switch cover is easy to change, many of the 1966 rocker switches are still in good keep today and can still work normally.



## 1980

The combination of circle and square was one of our most successful products in the grim technical environment in the 1980s.



## 1996

'Twinpoint' design has interchangeable decorative rings, which provides all kinds of design possibilities



### 1928

Form + Function: When Bauhaus began to carry this concept forward, Berker Brothers have turned to the famous architect Louis Henri Sullivan's design concept. Functional and perfect design combined with reliable technology— Berker's switches already had all the elements that a product needs to become classic. These products later became classic indeed.



1957

The cover of this type of switch is as colorful as any of the modern works of art—That is why this colorful sample is called 'Chagall'.



1972

A big success, where modularization is used, the first type of stainless all-metal switch— Another real innovation.



### 1983

An expert to deal with difficult tasks: 'ISO-Panzer' has excellent waterproof and shockproof performances excellent waterproof and shockproof performances



1999

TS series can not only assist in creating special lighting effect, but can also combine KNX system for operating the complete smart home system.



### 2003

Full ranges included system 8000, 9000, 9088 metal ranges for Asia launched.



### 2008

The greatest feature of TS Crystal Ball is its glittering Swarovski crystal and sensitive optical reflection sensor, very charming. Touch of style as system 10088 equipped with large rocker and blue LED indication.

2009



### 2016

Berker Q.7 not only highlights its form, functions, and craftsmanship, but also lifts architectural individuality and material application to a higher level.



## 2020

Hager Dream, Hager Inspire, Hager Muse with best-in-class aesthetics design, quality and full functions to answer all needs.



### 2004

Intelligence is a kind of beauty. Undoubtedly, B.IQ looks very beautiful: The first type of smart and fashionable home control unit in the world indicates the arrival of the new era of comfort.



### 2007

Only by touching... That is the artistic state to start to control a room. Technical progress makes it possible for us to combine minimalism with modern technology and create a new exchange mode.



### 2011

R.1 series explains its design of round angle of the excircle in its unique way. It has a soft framework outline and all kinds of functional versions. It is a good choice for all residential and decoration projects.



### 2013


stylea with slim and nice profile large rocker provided affordable option.



### 2018

Dream series, designed by the European designer, Erwin van Handenhoven, a winner of many international awards, bring elegant life experience to customers.

## Inspire to aim high


















## Creative round design













With fine craft, designed precisely, only for the purpose of providing abundant wiring space and convenient installation means.







#### Delicate chamfering

Good design lies in every detail. Creative and delicate idea brings excellence to our living and working spaces.



#### **Multicolor options**

Many choices to fit your ideas: white, aurora silver, noble bronze, knight black, and elegant gold.







#### The unique brand

Individuality need not to be displayed but it is an expression of your character. The hager brand is exquisitely and uniquely located on the side, offering the product boundless space for expression and letting the essence of beauty blend with the quality of life.



#### **Consistent in size**

In accordance with the highest standard, the switch and socket are consistent in size, offering flexible interchange-ability.



#### 13A 3 pin socket with USB charger

The socket is equipped with two 2.4A USB chargers, which intelligently adapt to mobile devices with different power consumptions, ensuring safety and fast charging.

## Multi gang frame

Conjoined switch, socket and data combination, a delight on the wall, convenient and beautiful.

...

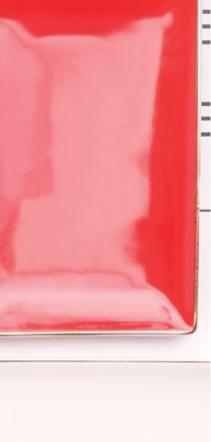


## Customized panels

0

To meet design requirements, customers can enjoy exclusive customized service, making your switch panels unique.









## Switch equipped with fluorescent indicator

The switch is dotted with rays of light like twinkling stars, waiting quietly for its guests to enter. Responding to your fingertip, it makes the home bright.



#### **IP55** waterproof cover

Ensuring safety against water and dust ingress when operating in wet and dusty areas.



#### **Quick installation**

The mounting bracket has superior strength and rigidity. It is suitable for all kinds of installation conditions.

#### U type screwed terminals

Capacity of terminal can fit 3 x 4mm<sup>2</sup> flexible/ rigid cable. However, it is easy for wiring and faster for installation.











4.2A, 5V charger with 1 Type C and 2 Type A port suits most portable electronic devices. No need for extra charger, with only USB cables. Up to 3 devices can be charged simultaneously. Easy and convenient to use.





## 16AX reliable and high performance

Mechanical switch

Rated current: 16AX Rated Power: 4000W The load capacity of switch is stronger, for better performance in increasing demanding installation.

## Identification for power

Delayed power off is built-in, which save power in a smart way. The insert tag switch has LED indicator, which makes it easy for you to find the slot in the dark. After power on, the indicator will turn off automatically.



## Hager Inspire series

#### Hager inspire series

#### Page

Switches	18-19
Dimmer and fan controller switches	19
Double pole control switches	20
Connection unit	21
5A and 10A socket outlets	22
13A socket outlets	22
15A and 16A socket outlets	23
Communication and data	24
Hotel range	25
Others	26
Product standard	27
Ingress protection	30
Circuit diagram	31
Application	34
Success cases	40

#### **Hager Inspire** Wall switches



Cat. Ref

Elegant

Gold

- Complies with IEC 60669-1 CB certificate
- 'AX' rated No need to derate for fluorescent loads
- 10 AX (100W Self Ballasted Lamp (SBL) )

Description

- 16 AX (200W Self Ballasted Lamp (SBL) )
- Supplied with M3.5 x 37 mm long fixing screws

Pack Cat. Ref.

White

qty.

- Capacity of each terminal: 3 x 1.5 mm<sup>2</sup> 2 X 2.5 mm<sup>2</sup>
- Terminal markings denote: L1 = one way L2
  - = two way = common
- С

Cat. Ref

Knight

Black

- Two way switches can be wired either 1 way or 2 way

Cat. Ref.

Noble

Bronze

Cat. Ref.

Aurora

Silver

- Material: Polycarbonate



WGCL111 WGCL121 WGCL112 WGCL122



WGCL131 WGCL132



Large dolly switch	10	WGCL111	WGCXL111AS	WGCXL111NB	WGCXL111KB	WGCXL111EG
16AX, 1 gang 2 way	10	WGCL112	WGCXL112AS	WGCXL112NB	WGCXL112KB	WGCXL112EG
16AX, 2 gang 1 way	10	WGCL121	WGCXL121AS	WGCXL121NB	WGCXL121KB	WGCXL121EG
16AX, 2 gang 2 way	10	WGCL122	WGCXL122AS	WGCXL122NB	WGCXL122KB	WGCXL122EG
16AX, 3 gang 1 way	10	WGCL131	WGCXL131AS	WGCXL131NB	WGCXL131KB	WGCXL131EG
16AX, 3 gang 2 way	10	WGCL132	WGCXL132AS	WGCXL132NB	WGCXL132KB	WGCXL132EG
16AX, 4 gang 1 way	10	WGCL141	WGCXL141AS	WGCXL141NB	WGCXL141KB	WGCXL141EG
16AX, 4 gang 2 way	10	WGCL142	WGCXL142AS	WGCXL142NB	WGCXL142KB	WGCXL142EG

WGCL111F WGCL112F



WGCL131F WGCL132F



 'GC 'GC	 	

WGCR121

WGCR122

WGCL121F

WGCL122F

Large dolly switch w 16AX, 1 gang 1 way	ith fluo 10		WGCXI 111FAS	WGCXL111FNB	WGCXL111FKB	WGCXL111FEG
io, i, i gung i way						
16AX, 1 gang 2 way	10	WGCL112F	WGCXL112FAS	WGCXL112FNB	WGCXL112FKB	WGCXL112FEG
16AX, 2 gang 1 way	10	WGCL121F	WGCXL121FAS	WGCXL121FNB	WGCXL121FKB	WGCXL121FEG
16AX, 2 gang 2 way	10	WGCL122F	WGCXL122FAS	WGCXL122FNB	WGCXL122FKB	WGCXL122FEG
16AX, 3 gang 1 way	10	WGCL131F	WGCXL131FAS	WGCXL131FNB	WGCXL131FKB	WGCXL131FEG
16AX, 3 gang 2 way	10	WGCL132F	WGCXL132FAS	WGCXL132FNB	WGCXL132FKB	WGCXL132FEG
16AX, 4 gang 1 way	10	WGCL141F	WGCXL141FAS	WGCXL141FNB	WGCXL141FKB	WGCXL141FEG
16AX, 4 gang 2 way	10	WGCL142F	WGCXL142FAS	WGCXL142FNB	WGCXL142FKB	WGCXL142FEG



WGCR111 WGCR112



WGCR131 WGCR132

Round switch 16AX, 1 gang 1 way	10	WGCR111	WGCXR111AS	WGCXR111NB	WGCXR111KB	WGCXR111EG
16AX, 1 gang 2 way	10	WGCR112	WGCXR112AS	WGCXR112NB	WGCXR112KB	WGCXR112EG
16AX, 2 gang 1 way	10	WGCR121	WGCXR121AS	WGCXR121NB	WGCXR121KB	WGCXR121EG
16AX, 2 gang 2 way	10	WGCR122	WGCXR122AS	WGCXR122NB	WGCXR122KB	WGCXR122EG
16AX, 3 gang 1 way	10	WGCR131	WGCXR131AS	WGCXR131NB	WGCXR131KB	WGCXR131EG
16AX, 3 gang 2 way	10	WGCR132	WGCXR132AS	WGCXR132NB	WGCXR132KB	WGCXR132EG


## :hager

- Complies with IEC 60669-1 CB certificate		- 10 AX (100W Self Ballas - Supplied with I long fixing scre	M3.5		- Capacity of each terminal: 3 x 1.5 mm <sup>2</sup> 2 x 2.5 mm <sup>2</sup>		- Material: polycarbonate	
				Cat. Ref. White	Cat. Ref. Aurora Sliver	Cat. Ref. Noble Bronze	Cat. Ref Knight Black	Cat. Ref Elegant Gold
	-	Large dolly swi 10AX, 1 gang 10 intermediate		WGCL113	WGCXL113AS	WGCXL113NB	WGCXL113KB	WGCXL113EG
WGCL113	WGCL111B	10A, 1 gang 10 bell switch mark bell symbo		WGCL111B	WGCXL111BAS	WGCXL111BNB	WGCXL111BKB	WGCXL111BEG
WGCL111E		10A, 1 gang 10 press switch mark "EXIT"	0	WGCL111E	WGCXL111EAS	WGCXL111ENB	WGCXL111EKB	WGCXL111EEG
		Press switch 10A, 1 gang 10	0	WGCL111P	WGCXL111PAS	WGCXL111PNB	WGCXL111PKB	WGCXL111PEG
		10A, 1 gang 10		WGCL121P	WGCXL121PAS	WGCXL121PNB	WGCXL121PKB	WGCXL121PEG
WGCL111P	WGCL121P	10A, 3 gang 10		WGCL131P	WGCXL131PAS	WGCXL1211 NB	WGCXL1211 KB	WGCXL131PEG
		10A, 4 gang 10		WGCL141P	WGCXL141PAS	WGCXL141PNB	WGCXL141PKB	WGCXL141PEG
WGCL131P	WGCL141P							
		Press round sw	vitch					
()		10A, 1 gang 10	0	WGCR111P	WGCXR111PAS	WGCXR111PNB	WGCXR111PKB	WGCXR111PEG
$\square$		10A, 2 gang 10	0	WGCR121P	WGCXR121PAS	WGCXR121PNB	WGCXR121PKB	WGCXR121PEG
WGCR111P	WGCR121P	10A, 3 gang 10	0	WGCR131P	WGCXR131PAS	WGCXR131PNB	WGCXR131PKB	WGCXR131PEG

WGCR131P

#### **Hager Inspire**

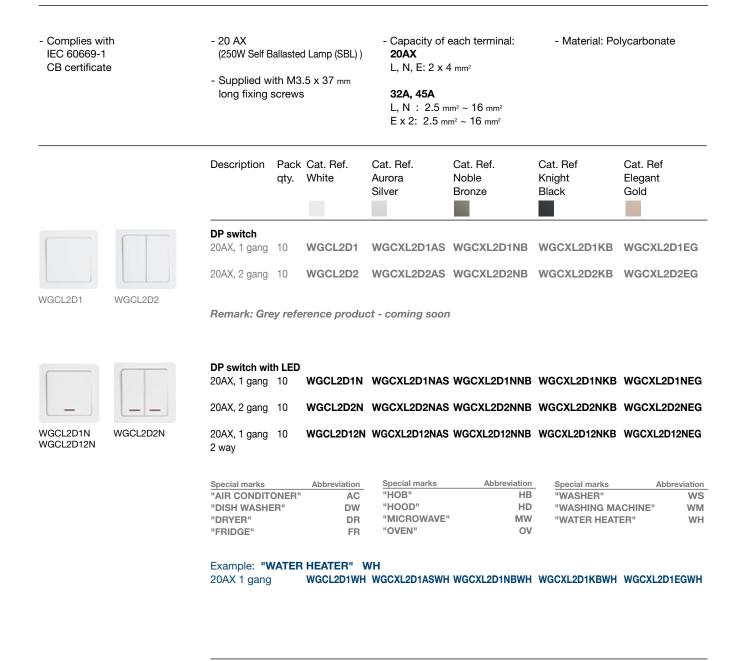
Dimmer and fan controller switches



Remark 1: Separate ordering for single or twin frame is required for all color ranges; Only white range references come in complete set. Remark 2: Subject to change without prior notice

#### **Hager Inspire** Double pole control switches







WGCR32D1





WGCR45D1

Control switch with LED 32A DP WGCR32D1 WGCXR32D1AS WGCXR32D1NB WGCXR32D1KB WGCXR32D1EG 8 45A DP 8 WGCR45D1 WGCXR45D1AS WGCXR45D1NB WGCXR45D1KB WGCXR45D1EG

Remark: Grey reference product - coming soon

## :hager

- 25A connection units

- Material: polycarbonate - Capacity of each terminal: Complies with Complies with 25Å BS 5733 BS 1363-4  $4\ x\ 2.5\ \text{mm}^2 \text{ or } 2\ x\ 4\ \text{mm}^2 \text{ or } 1\ x\ 6\ \text{mm}^2$ IEC 60998-1 13A FCU IEC 60998-2-1 - Supplied with M3.5 x 37 mm L, N: 3 x 4.0 mm<sup>2</sup> long fixing screws Е : 2 x 4.0 mm<sup>2</sup> Cat. Ref. Cat. Ref. Description Pack Cat. Ref. Cat. Ref Cat. Ref qty. White Aurora Noble Knight Elegant Silver Black Gold Bronze **Connection unit** 25A with WGCR25 WGCXR25AS WGCXR25NB WGCXR25KB WGCXR25EG 14 flex outlet WGCR25 Remark: Grey reference product - coming soon

- 13A Fused connection units

WGCR13

WGCR13S



WGCR13N

\_

WGCR13SN

Fused connect13A fused1w/ flex outlet	<b>tion</b> 10	unit WGCR13	WGCXR13AS	WGCXR13NB	WGCXR13KB	WGCXR13EG
13A fused 1 w/ LED + flex outlet	10	WGCR13N	WGCXR13NAS	WGCXR13NNB	WGCXR13NKB	WGCXR13NEG
13A switched 1 fused w/ flex outlet	10	WGCR13S	WGCXR13SAS	WGCXR13SNB	WGCXR13SKB	WGCXR13SEG
13A switched 1 fused w/ flex outlet w/ LED	10	WGCR13SN	WGCXR13SNAS	WGCXR13SNNB	WGCXR13SNKB	WGCXR13SNEG

Remark: Grey reference product - coming soon



BS 547 (5A so SS 472 (5A so	- Complies with - Supplied wi BS 547 (5A sockets) long fixing s SS 472 (5A sockets) IEC 60884-1 (10A socket)		th M3.5 x 37 mm crews		- Capacity of each terminal: L, N, E : 3 X 2.5 mm² or 2 X 4.0 mm²		<ul> <li>Integral rocker design of switched sockets provides clear red 'on' indication</li> <li>Material: Polycarbonate</li> </ul>	
		Description	Pack qty.	Cat. Ref. White	Cat. Ref. Aurora Silver	Cat. Ref. Noble Bronze	Cat. Ref Knight Black	Cat. Ref Elegant Gold
•	••	<b>Socket outle</b> 5A round pin switched	<b>t</b> 10	WGCS105S	WGCXS105SAS	WGCXS105SNB	WGCXS105SKB	WGCXS105SEG
WGCS105S	WGCS110US	10A 2 pin switched	10	WGCS110US	WGCXS110USAS	WGCXS110USNB	WGCXS110USKB	WGCXS110USEG
••		10A 2 pin +2 pin	10	WGCS210U	WGCXS210UAS	WGCXS210UNB	WGCXS210UKB	WGCXS210UEG
WGCS210U		Remark: Gre	y refe	rence produc	et - coming soon			

## Hager Inspire 13A socket outlets

- Complies with BS 1363-2 SS 145-2		<ul> <li>Supplied with M3.5 x 37 mm long fixing screws</li> <li>Capacity of each terminal: L, N, E : 3 X 2.5 mm<sup>2</sup> or 2 X 4.0 mm<sup>2</sup></li> </ul>			- USB output o 2.4A (Max)	current	- Material: Polycarbonate		
00 140-2					<ul> <li>Integral rocké switched soc clear red 'on</li> </ul>	ckets provides			
		Description		Cat. Ref. White	Cat. Ref. Aurora Silver	Cat. Ref. Noble Bronze	Cat. Ref Knight Black	Cat. Ref Elegant Gold	
		13A single	10	WGCS113	WGCXS113AS	WGCXS113NB	WGCXS113KB	WGCXS113EG	
		13A single switched	10	WGCS113S	WGCXS113SAS	WGCXS113SNB	WGCXS113SKB	WGCXS113SEG	
WGCS113	WGCS113S	13A single switched w/ LED	10	WGCS113N	WGCXS113NAS	WGCXS113NNB	WGCXS113NKB	WGCXS113NEG	
		13A single switched + 2 x USB cl			WGCXS113SUSBAS	WGCXS113SUSBNB	WGCXS113SUSBKB	WGCXS113SUSBEG	
WGCS113N	WGCS113SUSB	13A twin	14	WGCS213	WGCXS213AS	WGCXS213NB	WGCXS213KB	WGCXS213EG	
	. 00	13A twin switched	14	WGCS213S	WGCXS213SAS	WGCXS213SNB	WGCXS213SKB	WGCXS213SEG	
WGCS213	WGCS213S	13A twin switched w/ LED	14	WGCS213N	WGCXS213NAS	WGCXS213NNB	WGCXS213NKB	WGCXS213NEG	
		13A twin switched + 2 x USB cl	10 harger		WGCXS213SUSBAS	WGCXS213SUSBNB	WGCXS213SUSBKB	WGCXS213SUSBEG	
WGCS213N	WGCS213SUSB		-		ct - coming soon				

Remark 1: Separate ordering for single or twin frame is required for all color ranges; Only white range references come in complete set. Remark 2: Subject to change without prior notice



- Complies with BS 546 (15A s SS 472 (15A s	ockets)	<ul> <li>Supplied with long fixing s</li> <li>Capacity of</li> </ul>	crews		<ul> <li>USB output ci</li> <li>2.4A (Max)</li> <li>Integral rocke</li> </ul>		- Material: Polycarbonate		
,	o-American socket)	L, N, E : 3 X 2.5 mm <sup>2</sup> or 2 X 4.0 mm <sup>2</sup>		n² <b>O</b> ľ	switched sock	kets provides			
		Description		Cat. Ref. White	Cat. Ref. Aurora Silver	Cat. Ref. Noble Bronze	Cat. Ref Knight Black	Cat. Ref Elegant Gold	
•	$\bigcirc$	15A round pin switched	10	WGCS115S	WGCXS115SAS	WGCXS115SNB	WGCXS115SKB	WGCXS115SEG	
WGCS115S	WGCS116S	16A German socket w/ shutter	8	WGCS116S	WGCXS116SAS	WGCXS116SNB	WGCXS116SKB	WGCXS116SEG	
**	10 10	16A single Euro-American	10	WGCS116EA	WGCXS116EAAS	WGCXS116EANB	WGCXS116EAKB	WGCXS116EAEG	
WGCS116EA	WGCS216EA	16A twin Euro-American	10	WGCS216EA	WGCXS216EAAS	WGCXS216EANB	WGCXS216EAKB	WGCXS216EAEG	

Remark: Grey reference product - coming soon

#### Hager Inspire Communication and data



		Description		Cat. Ref. White	Cat. Ref. Aurora Silver	Cat. Ref. Noble Bronze	Cat. Ref Knight Black	Cat. Ref Elegant Gold
2		<b>RJ11 outlet</b> 1 mod	10	WGCT1RJ	WGCXT1RJAS	WGCXT1RJNB	WGCXT1RJKB	WGCXT1RJEG
		2 mod	10	WGCT2RJ	WGCXT2RJAS	WGCXT2RJNB	WGCXT2RJKB	WGCXT2RJEG
WGCT1RJ	WGCT2RJ							
		RJ45 outlet 1 mod			WGCXT1RJ6LPAS	WGCXT1RJ6LPNB	WGCXT1RJ6LPKB	WGCXT1RJ6LPE
i		1 mod without symbol	20	WGCT1RJ6LPNM	WGCXT1RJ6LPNMAS	WGCXT1RJ6LPNMNB	WGCXT1RJ6LPNMKB	WGCXT1RJ6LPNME
WGCT1RJ6LP	WGCT1RJ6LPNM	2 mod	20	WGCT2RJ6LP	WGCXT2RJ6LPAS	WGCXT2RJ6LPNB	WGCXT2RJ6LPKB	WGCXT2RJ6LPE
		2 mod	20	WGCT2RJ6LPNM	WGCXT2RJ6LPNMAS	WGCXT2RJ6LPNMNB	WGCXT2RJ6LPNMKB	WGCXT2RJ6LPNME
		without symbo	I					
WGCT2RJ6LP	WGCT2RJ6LPNM							
		<b>RJ45 cat6 o</b> 1 mod		WGCT1RJ6	WGCXT1RJ6AS	WGCXT1RJ6NB	WGCXT1RJ6KB	WGCXT1RJ6EG
		1 mod	10	WGCT1RJ6NM	WGCXT1RJ6NMAS	WGCXT1RJ6NMNB	WGCXT1RJ6NMKB	WGCXT1RJ6NMEG
WGCT1RJ6	WGCT1RJ6NM	without symbo	I					
		2 mod	10	WGCT2RJ6	WGCXT2RJ6AS	WGCXT2RJ6NB	WGCXT2RJ6KB	WGCXT2RJ6EG
	= =	2 mod without symbo		WGCT2RJ6NM	WGCXT2RJ6NMAS	WGCXT2RJ6NMNB	WGCXT2RJ6NMKB	WGCXT2RJ6NMEG
WGCT2RJ6	WGCT2RJ6NM							
	-	<b>RJ45 cat5e</b> 1 mod			WGCXT1RJ5AS	WGCXT1RJ5NB	WGCXT1RJ5KB	WGCXT1RJ5EG
		2 mod	10	WGCT2RJ5	WGCXT2RJ5AS	WGCXT2RJ5NB	WGCXT2RJ5KB	WGCXT2RJ5EG
WGCT1RJ5	WGCT2RJ5							
		<b>RJ11 + RJ4</b> 2 mod				WGCXT2RJRJ5NB		
		RJ11 + RJ45			WOOKTZHUHUJAJ	WOOKIZHUHUUHU	WGGATZHUHUJAB	WGOXTZHUNDEC
WGCT2RJRJ5 WGCT2RJRJ6		2 mod			WGCXT2RJRJ6AS	WGCXT2RJRJ6NB	WGCXT2RJRJ6KB	WGCXT2RJRJ6EG
	•	<b>TV inlet/outl</b> 2 mod			WGCXT2TVRJ5AS	WGCXT2TVRJ5NB	WGCXT2TVRJ5KB	WGCXT2TVRJ5E
•		TV inlet/out						
WGCT2TVRJ5	WGCT1TV	1 mod	10	WGCT1TV	WGCXT1TVAS	WGCXT1TVNB	WGCXT1TVKB	WGCXT1TVEG
•	1 CE	<b>TV inlet/outl</b> 2 mod		R45 cat6 (DAT) WGCT2TVRJ6	•.	WGCXT2TVRJ6NB	WGCXT2TVRJ6KB	WGCXT2TVRJ6E
12) inte	8.54	TV outlet, F						
		1 mod	10	WCCTITVE	WCCYTITIEAC	WGCXT1TVFNB	WCCYTITUEVP	WCCVT1TVEE

WGCT2TVFRJ6

## :hager

- Complies with IEC 60669-1 IEC 60669-2-1 IEC 62368-1 (USB)		- 10 AX (100W Self Ballasted Lamp (SBL))		- Supplied with M3.5 x 37 mm long fixing screws		- Material: Polycarbonate		
		Description		Cat. Ref. White	Cat. Ref. Aurora Silver	Cat. Ref. Noble Bronze	Cat. Ref Knight Black	Cat. Ref Elegant Gold
WGCHDC		16AX DND & MUR with LED (Indoor)	10	WGCHDC	WGCXHDCAS	WGCXHDCNB	WGCXHDCKB	WGCXHDCEG
-	•	HDMI+VGA	10	WGCHHIVA	WGCXHHIVAAS	WGCXHHIVANB	WGCXHHIVAKB	WGCXHHIVAEG
WGCHHIVA	WGCHRCASV	RCA+S-Vide	<b>o soc</b> 10	ket WGCHRCASV	WGCXHRCASVAS	WGCXHRCASVNB	WGCXHRCASVKB	WGCXHRCASVEG
- 8-8	- •	USB charger USB charger 4.2A (1 x type ( + (2 x type A)	8	WGCS3USB	WGCXS3USBAS	WGCXS3USBNB	WGCXS3USBKB	WGCXS3USBEG
WGCS3USB	WGCHUSB35	USB + 3.5mr	<b>n aud</b> 10	io WGCHUSB35	WGCXHUSB35AS	WGCXHUSB35NB	WGCXHUSB35KB	WGCXHUSB35EG
		Emergency	switch 8	י WGCEE1	WGCXEE1AS	WGCXEE1NB	WGCXEE1KB	WGCXEE1EG
WGCEE1	WGCEA6	<b>Audio switcl</b> 6W	ו 6	WGCEA6	WGCXEA6AS	WGCXEA6NB	WGCXEA6KB	WGCXEA6EG
S		Shaver sock 115/230V	<b>et</b> (wit 1	th frame for co WGCHSR	olor products) WGCXHSRAS	WGCXHSRNB	WGCXHSRKB	WGCXHSREG
WGCHSR		16A key tag - mechanical	6	WGCHKTM	WGCXHKTMAS	WGCXHKTMNB	WGCXHKTMKB	WGCXHKTMEG
		16A key tag - RFID	6	WGCHKTRFID	WGCXHKTRFIDAS	WGCXHKTRFIDNB	WGCXHKTRFIDKB	WGCXHKTRFIDEG
WGCHKTM	WGCHKTRFID							

#### Hager Inspire Others



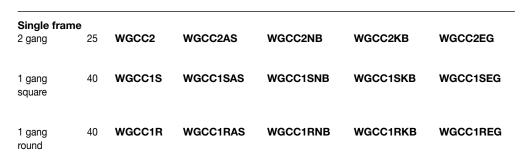
	Description		Cat. Ref. White	Cat. Ref. Aurora Silver	Cat. Ref. Noble Bronze	Cat. Ref Knight Black	Cat. Ref Elegant Gold
	Multi-gang fi	rame					
WGCCH2KB	2 gang horizontal	18	WGCCH2	WGCCH2AS	WGCCH2NB	WGCCH2KB	WGCCH2EG
WGCCV2NB	2 gang vertical	18	WGCCV2	WGCCV2AS	WGCCV2NB	WGCCV2KB	WGCCV2EG
wGCCV3	3 gang horizontal	12	WGCCH3	WGCCH3AS	WGCCH3NB	WGCCH3KB	WGCCH3EG
WGCCH3NB	3 gang vertical	12	WGCCV3	WGCCV3AS	WGCCV3NB	WGCCV3KB	WGCCV3EG
WGCCH4	4 gang horizontal	12	WGCCH4	WGCCH4AS	WGCCH4NB	WGCCH4KB	WGCCH4EG
WGCCH5KB	5 gang horizontal	9	WGCCH5	WGCCH5AS	WGCCH5NB	WGCCH5KB	WGCCH5EG

Blank plate						
1 gang	20	WGCBP1	WGCXBP1AS	WGCXBP1NB	WGCXBP1KB	WGCXBP1EG

WGCBP1









Fransp	oarent)
40	XC9003
40	XC9004
	40

XC9003

XC9004

## :hager

#### Compliance with standards

Regulation 511-01-01 of BS 7671 : Requirements for Electrical Installations, IEE Wiring Regulations Sixteenth Edition is of particular importance to specifiers and installers with respect to product standards.

Regulation 511-01-01 requires every item of equipment to comply with the relevant requirements of the applicable British Standard, or Harmonised Standard appropriate to the intended use of the equipment.

#### British Standards (BS)

The BSI (British Standards Institution) was the first national standards body in the world. There are now more than 100 similar organisations which belong to the International Organisation for Standardisation (ISO) and the International Electrotechnical Commission (IEC).

British Standards are drawn up by all those who have a particular interest in the subject i.e. manufacturers, users, research organisations, government departments and consumers. This work is co-ordinated by BSI staff, acting as secretaries to the committees where the work is done. All standards are made available for public comment before they are published.

#### Harmonised standards

A Harmonised standard is a European standard formally presented by CENELEC, to the European Commission and published in the commission's official journal. CENELEC is the Comite European de Normalisation Electrotechnique i.e. European Committee for Electrotechnical Standardisation.

BS 7671 part 2 defines a harmonised standard as a standard which has been drawn up by common agreement between national standards bodies notified to the European Commission by all member states and published under national procedures. The UK national standards body is the British Standards Institution. In the UK a harmonised standard will normally be published as a British Standard European Norm i.e. BS EN.

#### British Standard European Norm (BS EN)

CENELEC European standards are pre-fixed EN (European Norm). Adoption of the European Standard within the EC is mandatory and member countries of CENELEC are obliged to publish them unchanged. In the UK such standards are further endorsed with the additional prefix 'BS', for example BS EN 60669-1 : 1996 is the British Standard European Norm for Switches for household and similar fixed electrical installations.

Whilst a European Standard can be a direct replica of an IEC standard, discussions within CENELEC may result in the formulation of a standard which includes commonly agreed variations and Special National Conditions.

#### International Electrotechnical Commission (IEC)

Founded in 1906 the International Electrotechnical Commission (IEC) is the world organisation that prepares and publishes international standards for all electrical, electronic and related technologies. The membership consists of 60 participating countries, including all the worlds major trading nations and a growing number of industrialising countries.

Foreign national standards based on IEC standards are permitted to be used by BS 7671. However the specifier must verify that any differences between the foreign standard and the corresponding British Standard or Harmonised Standard does not result in any lesser degree of safety than that afforded by compliance with the British Standard. This assessment would probably need to be made by specialists.

#### Conclusion

BS 7671 (IEE Wiring Regulations) recognises equipment which complies with a British Standard or Harmonised Standard appropriate to the intended use of the equipment without the need for further qualification.

Hager products have always been designed and manufactured to a high standard to ensure compliance with the current British or Harmonised Standard. See the table below for further information.

Product description	BS / IEC number	Description
Switches	BS EN 60669-1 IEC 60669-1 CB certificate	Switches for household and similar fixed electrical installations
Indicators	BS 5733	General requirements for Electrical Accessories
Fused connection unit, cord outlets	BS 5733	Switches for household and similar fixed electrical installations with particular requirements for timedelay switches (TDS)
Dimmers	BS EN 60669-2-3	Switches for household and similar fixed electrical installations with particular requirements for timedelay switches (TDS)
Frames and plates	BS 5733	Switches for household and similar fixed electrical installations with particular requirements for timedelay switches (TDS)
10 /16 Amp Wall switch-	BS EN 60669-1 IEC 60669-1 CB certificate	Switches for household and similar fixed electrical installations
Dimmer switches	BS EN 60669-2-1 IEC 60669-2-1	Electronic variable control switches (dimmer switches) for tungsten filament lighting
13 Amp Socket Outlets	BS 1363- 2 SS145-2	13A plugs, socket-outlets, adaptors and connection units
15 Amp Switched Socket	BS 546 SS472 MS1577	Specification. Two-pole and earthing-pin plugs, socket-outlets and socket-outlet adaptors
20 Amp D.P. Switches	BS EN 60669-1 IEC 60669-1 CB certificate	Switches for household and similar fixed electrical installations
13 Amp Fused Connection Unit	BS 1363-4	Specification for 13A fused connection units switched and unswitched
45 Amp D.P. Switches	BS EN 60669-1 IEC 60669-1 CB certificate	Switches for household and similar fixed electrical installations
45 Amp Cooker Control Unit	BS 4177	Cooker control units
Shaver Socket Outlet	BS EN 61558-2-5	General Requirements Isolating transformers and safety isolating transformers
	IEC 61558-2-5	Electromagnetic compatibility, immunity requirements for household CB certificate appliances tools and similar apparatus.
25 Amp/ Amp Flex Outlet Plate	BS 5733	General Requirements for Electrical Accessories
BS Batten	BS EN 61184 IEC 61184 BS EN 60238 IEC 60238	Home office shield are T2 rated
Ceiling rose	BS 67	

#### Objective of CE marking.

CE marking is a "technical passport" which indicates that a product conforms to all relevant directives which require CE marking, thus enabling the product to travel within the E.U.

A directive is a piece of mandatory European Legislation implemented by regulations in all member countries. Its purpose is to allow free movement of goods that are safe and fit for use into and within the European Union.

CE marking is not a quality mark and it does not indicate that any testing or certification has been carried out.

#### The marking.

CE marking is a statement by the manufacturer that the product complies with the essential requirements of all relevant Directives, notably in the area of technical safety and conformity assessment.

CE marking can appear on the product or packaging or documentation or combination thereof dependant upon which directive it has to comply with.

CE marking is a very specific graphical symbol and must be clearly separated from other marks.



#### Directives.

It is the responsibility of the manufacturer or his authorised representative who places the product onto the EC market to decide which Directive(s) apply and to ensure the CE marking is affixed by the dates stated in the relevant directive(s)

For the majority of Hager products only one directive is applicable this is referred to as the Low Voltage Directive. Where some products incorporate electronic devices the Low voltage Directive and the Electromagnetic Compatibility Directive are applicable.

#### The low voltage directive.

EC directives are requirements adopted by the European Council and published in the official journal of the European Communities and are addressed to the member states.

European Council Directive 73/23/EEC with an amendment 93/68/ EEC is known as the Low Voltage Directive.

The low voltage directive has been implemented into UK law by the "Electrical Equipment (Safety) Regulations 1994" and apply to all electrical / electronic equipment operating at a voltage of 50-1000 V a.c. or 75-1500 V d.c.. They do not apply to plugs, socket outlets and adapters which are covered by the Plugs and Sockets (Safety) Regulations 1994.

Relationship between the Electrical Equipment (Safety) Regulations, Harmonised standards and the IEE Wiring Regulations Sixteenth Edition.

The Electrical Equipment (Safety) Regulations requires electrical equipment to be safe. Electrical equipment which satisfies the safety provisions of Harmonised standards shall be taken to comply with this requirement, unless there are reasonable grounds for suspecting that the equipment does not so comply.

Regulation 511-01-01 of BS 7671 Requirements for Electrical Installations, IEE Wiring Regulations Sixteenth Edition requires every item of equipment to comply with the relevant requirements of the applicable British Standard, or Harmonised Standard appropriate to the intended use of the equipment. The Ingress Protection (IP) for all low voltage enclosures up to 1000 V a.c. and 1500 V d.c. is defined in identical fashion by the standards EN 605 29 - IEC 529 it comprises the letters IP followed by two character numerals:

The first character numeral indicated the degree of protection provided by the enclosure with respect to persons, also to the equipment inside the enclosure.

#### The first character numeral:

protection against solid substances

IP	Description	
0		Non-protected
1	<b>[</b> ]	Protected against solid objects greater than 50mm
2	<b>[</b> ]	Protected against solid objects greater than 12.5mm
3		Protected against solid objects greater than 2.5mm
4		Protected against solid objects greater than 1.0mm
5		Dust-protected
6	<b>F</b>	Dust-tight

**The second character numeral** indicated the degree of protection provided by the enclosure with respect to harmful ingress of water; a third character may be used to indicate mechanical strength. An x signifies that no test has been carried out.

#### The second character numeral:

protection against liquid substances

IP	Description	
0		Non-protected
1	<b>I</b>	Protected against dripping water
2	Ţ	Protected against dripping water when tilted up to 15°
3	<b>X</b>	Protected against spraying water
4	J	Protected against splashing water
5	• [] •	Protected against water jets
6		Protected against heavy seas
7		Protected against the effect of immer- sion
8		Protected against submersion

#### Additional letter (in option)

Protection of people against access to dangerous parts

	Description
А	Protected against access of the back of the hand
В	Protected against access of a finger
С	Protected against access of a tool - ø 2.5mm
D	Protected against access of a tool - ø 1mm

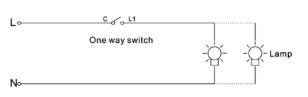
#### Additional letter (in option)

Specific information on the product

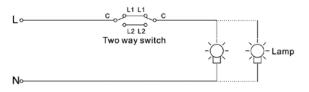
	Description
Н	High voltage material
М	Movements during water test
S	Stationary during water test
W	Bad weather

## :hager

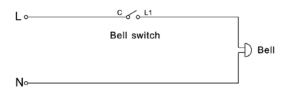
#### One way switch



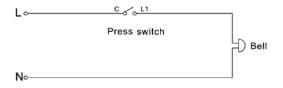
#### Two way switch



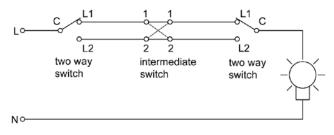
#### Marked BELL switch



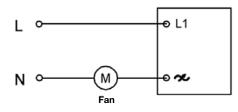
#### Marked PRESS switch



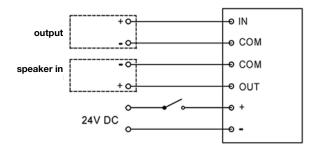
Intermediate switch



Fan control

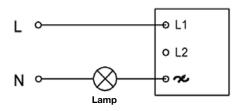


#### Audio switch

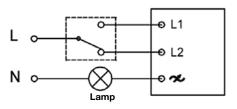


**Dimmer switch** 

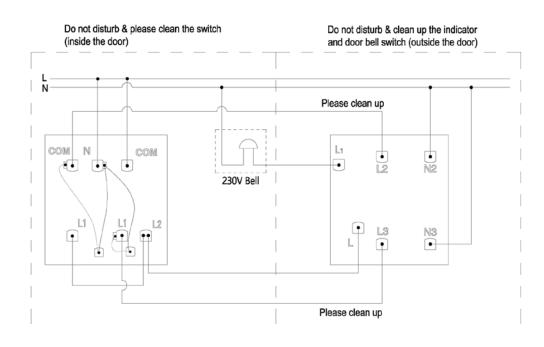
1. One way connection



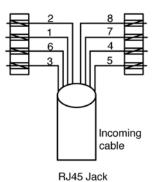
2. Two way connection



Do not disturb and please clean the switch (inside the door) / Do not disturb and please clear the instructions and the doorbell switch (outside the door)



RJ45 Computer module cable diagram EIA/TIA 568B



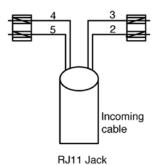
RJ45 Jack pin.

EIA/TIA 568B

EIA/TIA 568A

1 White/Orange White/Green 2 Orange Green White/Orange 3 White/Green 4 Blue Blue 5 White/Blue White/Blue 6 Green Orange 7 White/Brown White/Brown 8 Brown Brown

#### RJ11 Telephone plug-in module cable diagram

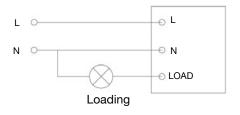


RJ11 Jack pin.

2 Blue/White 3 White/Blue 4 White/Red 5 Red/White

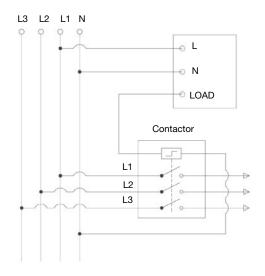
## :hager

Key card Direct load

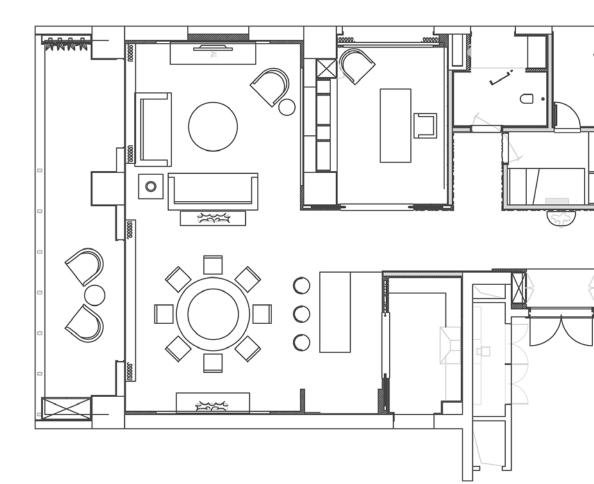


#### Key card

Connected load through contactor



## **Residential application**

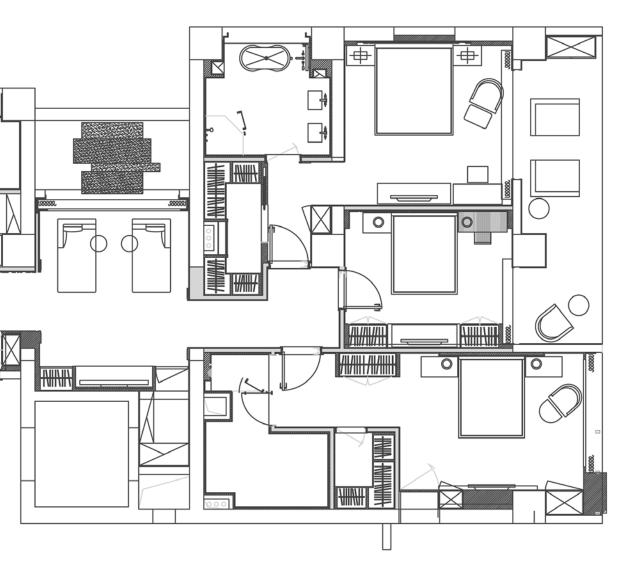


#### Home garden / dining room

Product catalog	QTY
200W Infrared sensor switch fire control	1
13A single switched socket	2
13A twin socket	2
13A single switched socket + 2 x USB chargers	1
16AX 1 gang 1 way switch	1
16AX 2 gang 2 way switch	1
16AX 2 gang 1 way switch	1
RJ11 outlet, 1 mod	1
RJ45 cat6 outlet	1
TV outlet, 1 mod	1
2 gang horizontal frame	2
5 gang horizontal frame	1

#### **Restaurant / kitchen**

Product catalog	QTY
13A single switched socket	8
13A twin socket	2
13A single switched socket + 2 x USB chargers	1
16AX 2 gang 2 way switch	1
16AX 2 gang 1 way switch	1
TV outlet, 1 mod	1
3 gang horizontal frame	2



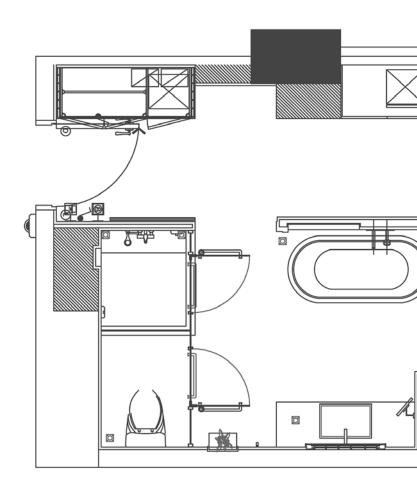
#### Bedroom / dressing room / study room Product catalog

10AX 1 gang intermediate
13A twin socket
13A single switched socket + 2 x USB chargers
16AX 2 gang 1 way switch
RJ11 outlet, 1 mod
RJ45 cat6 outlet
TV outlet, 1 mod
Sleeping light

#### Bathroom / balcony

Product catalog	QTY
16AX 2 gang 1 way switch	1
13A single switched socket	2
Blank plate	4
WA cover (IP55)	2

# Hotel application



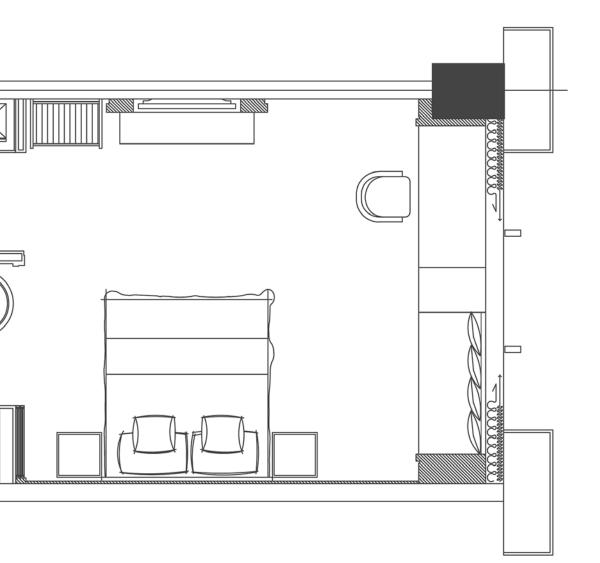
#### Entrance / Bar counter

Product catalog
4A DND & MUR indicator w/ bell switch
16A key tag RFID
16AX 1 gang 1 way LED switch
16AX 2 gang 2 way LED switch
13A single switched socket

#### Bed

QTY

Product catalog	QTY
16AX 2 gang 1 way w/ LED switch	1
13A single switched socket, 2 x USB chargers	1
13A single switched socket	2
40-500W 2 way dimmer	2
RJ11 outlet, 1 mod	1
RJ45 ca5e outlet	1
Sleeping light	1



#### Desk

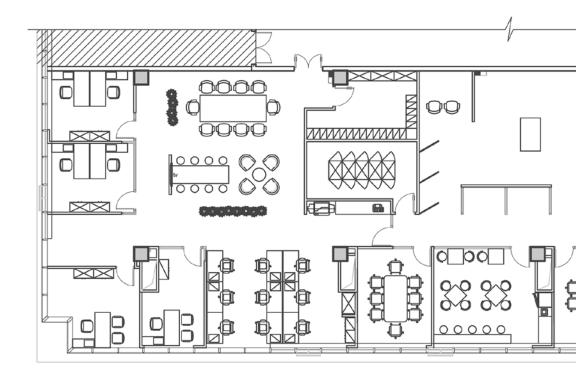
#### **Product catalog**

16AX 2 gang 1 way w/ LED switch
HDMI+VGA
13A single switched socket + 2 x USB chargers
13A single switched socket
RJ11 outlet, 1 mod
RJ45 cat6 outlet

#### Bathroom

Product catalog		QTY
16AX 2 gang 1 wag	y w/ LED switch	2
Shaver socket		1
Sleeping light		1
SOS emergency s	witch	1
6W Audio switch		1
13A single switche	d socket	3
RJ11 outlet, 1 mod		1
WA cover (IP55)		4

## Office application



Single of	office
-----------	--------

enigie eniee
Product catalog
16AX 1 gang 1 way switch
16AX 2 gang 2 way switch
13A single switched socket
13A single switched socket + 2 x USB chargers
RJ45 cat6 outlet
HDMI+VGA
6A Audio switch
2 gang horizontal frame
3 gang horizontal frame

QTY

8

16

48

8

16

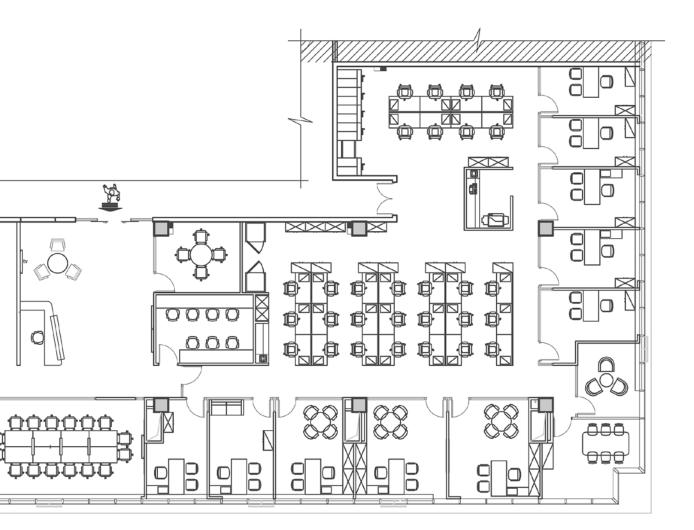
8

8

16

16

#### Open area office **Product catalog** QTY 16AX 1 gang 1 way switch 6 16AX 3 gang 1 way switch 10 16AX 4 gang 1 way switch 8 13A single switched socket 100 RJ11+RJ45 ca5e outlet 50 6A Audio switch 8 2 gang horizontal frame 6 3 gang horizontal frame 54



#### Meeting room **Product catalog**

16AX 1 gang 1 way switch	2
16AX 2 gang 1 way switch	4
16AX 3 gang 1 way switch	4
13A single switched socket	20
RJ11 outlet	2
RJ45 ca6 outlet	12
HDMI+VGA	1
3 gang horizontal frame	6
4 gang horizontal frame	54

#### Public area:

QTY

reception/ corridor/ pantry/ washroom	
Product catalog	QTY
Sleeping light	12
13A single switched socket	12
200W Infrared sensor switch fire control	16
WA cover (IP55)	4

## Success cases

The courage to try to innovate in architectural design; the design of excellence always brings together a lot of ideas; the pursuit of the ultimate detail and the admiration of superior quality. Today, whether in Munich, Berlin and Hamburg, or in Bolzano, Madrid and Seoul, these ideas can be traced in any building in the world. It is no coincidence that Hager switches and systems can be found in all of these places.

#### China

Sofitel Shenyang Lido, Shenyang New World Beijing Hotel, Beijing Fairmont Beijing, Beijing Marriott Nanjing South Hotel, Nanjing Grand Hyatt, Hangzhou Park Hyatt Ningbo Resort & Spa, Ningbo The Peninsula, Shanghai Le Royal Meridien Hotel, Shanghai Swissôtel Grand Shanghai, Shanghai Mandarin Oriental Pudong, Shanghai Sofitel Shanghai Sheshan Oriental, Shanghai JW Marriott, Hangzhou Four Points by Sheraton Bijie, Guizhou Kempinski Hotel, Yinchuan New World Wuhan Hotel Wuhan Mandarin Oriental Hotel Guangzhou Hyatt Place Shenzhen Airport, Shenzhen The Ritz-Carlton, Shenzhen InterContinental, Shenzhen Swissôtel, Foshan Shangri-La's Sanya Resort & Spa, Hainan

#### Hong Kong & Macau

Sheraton Hotel Tung Chung Island Shangri-La, Hong Kong Penta Hotel Hotel ICON Royal Plaza Hotel Ritz Cariton Hotel Best Western Hotel (Causeway bay & Tsim Sha Tsui) Harbour Grand Hong Kong Hyatt Regency Hotel Harbourview Horizon Hotel Royal View Hotel Grand Lisboa Macau Studio City Macau

#### Singapore

Grand Hyatt Hotel Goodwood Park Park Regis Ramada & Days Hotel Singapore at Zhongshan Park Hotel Fort Canning

#### Malaysia

Genting Hotel, Genting Highlands JW Marriott Hotel, Kuala Lumpur WEIL Hotel Ipoh, Perak Alila Bangsar Kuala Lumpur, Kuala Lumpur Hilton Garden Inn Puchong, Selangor Alwaqf Hotel, Kelantan Kimberley Hotel, Penang Iconic Hotel, Penang VE Hotel & Residence, Bangsar South, Kuala Lumpur

#### Indonesia

Westin Hotel, Jakarta Courtyard by Marriott, Bali Fairfield by Marriott Sunset Road, Bali The Ritz-Carlton, Bali Resort & Spa, Bali

#### Vietnam

Novotel Nha Trang Sealink Phan Thiet Sheraton Da Nang Radison Blu Cam Ranh Movenpick Cam Ranh Melia Cam Ranh Hanoi Hotel

#### India

Taj Palace, Mumbai Hyatt Place, Hyderabad Ritz Carlton Pune, Pune Lemon Tree, 3 hotels (Udaipur, Dehradun, Kolkata) Fairfield Marriott Kolkata, Kolkata

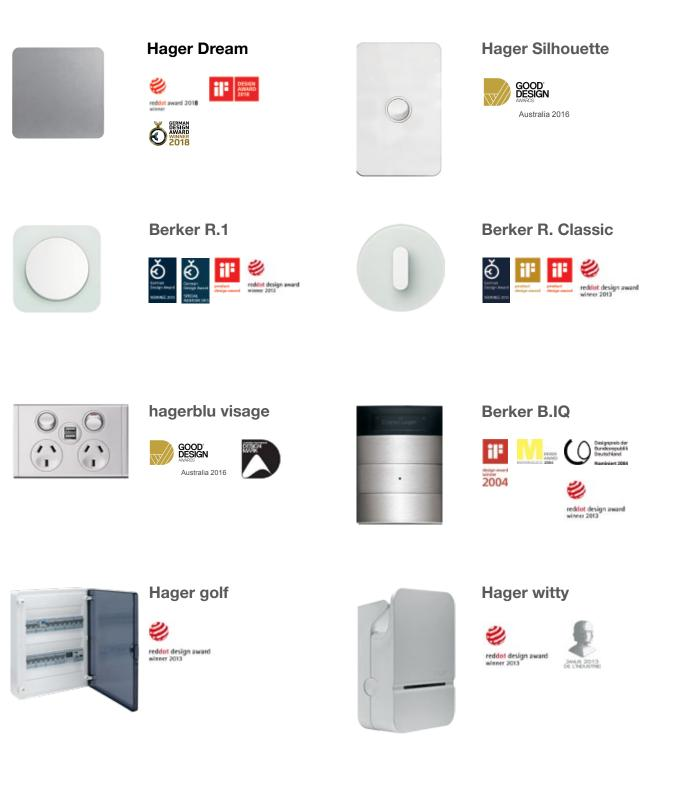
#### Europe

Hotel Sacher, Vienna Hotel Lux Alpinae, St. Anton am Arlberg Hotel Schloss Elmau, Elmau Vigilius Mountain Resort, Lana Hotel Puerta l'America, Madrid Lloyd Hotel, Amsterdam Zentrum für Virtuelles Engineering ZVE, Stuttgart Herzogin Anna Amalia Bibliothek, Weimar minimum bulthaup, Berlin Privathaus, Berlin Hyatt Regency, Istanbul i li Marriott, Istanbul Sheraton Ate ehir, Istanbul Swissôtel, Istanbul Le Meridien, Istanbul Hilton, Izmir Crowne Plaza, Istanbul

#### **Other Countries**

Sedona Hotel, Mandalay, Myanmyar Four Seasons Hotel, Seychelles Makati Shangri-La Hotel, Manila





## Hager Design turns technical products into familiar friends.



International designer Erwin van Handenhoven has been working with Hager since 2000 and his designs have repeatedly won international design awards. Erwin became the product design director of Hager Group in 2013, focusing on shaping the future of Hagrer products and brands, making Hager design an international vane.

Before we start designing a new product, we think about the people it is going to serve. Will it assist or entertain, observe or protect, save time or save energy? Ideally, whatever it does, users will feel it is a reliable "friend". We need to know how to connect with people on an emotional level, to ensure that in return they feel connected to our products. Design links exquisite emotions to great usability and quality. How to illustrate this better then through this new HAGER range? I designed it with special care to become a real trendsetter for good taste. We know that the Asian continent is constantly raising his design sensibility and quality expectations. It is exciting to create in this particular context where tradition and change operate together.

This new design range will upgrade the standard of living in a clearly visible way. Hope you enjoy it as much as I do.

Am

## Erwin van Handenhoven

Corporate Design Director of Hager Group Hager Group Design Director

## :hager

Hager Electro GmbH Co. KG Zum Gunterstal 66440 Blieskastel Germany

Hager Electro S.A.S. 132, Boulevard d'Europe BP 3 67215 Obernai Cedex France

Hager Middle East FZE Office 222-227, Building A4 Dubai Digital Park, Dubai Silicon Oasis P.O. Box 61056, Dubai United Arab Emirates

Tel: (+971) 4 510 5300 Fax: (+971) 4 425 1598

Hager Qatar QFZ LLC Office 3202, Level 2,Wing 3, Business & Innovation Park Qatar Free Zone Ras Bu Fontas PO Box 31830 Doha, Qatar.

Tel: (+974) 55682915

hager-me.com